## EFFECTS OF FOLIAR APPLICATION OF GIBBERELLIC ACID AND MICRONUTRIENTS (Fe, Mn) ON GROWTH AND YIELD OF STRAWBERRY

#### **MD SHAHADAT HUSSAIN**



# DEPARTMENT OF HORTICULTURE SHER-E-BANGLA AGRICULTURAL UNIVERSITY DHAKA-1207

**JUNE 2015** 

# EFFECTS OF FOLIAR APPLICATION OF GIBBERELLIC ACID AND MICRONUTRIENTS (Fe, Mn) ON GROWTH AND YIELD OF STRAWBERRY

#### BY

#### **MD SHAHADAT HUSSAIN**

Reg. No. 09-03656

AThesis Submitted to The Department of Horticulture, Faculty of Agriculture Sher-e-Bangla Agricultural University, Dhaka-1207 In partial fulfillment of the requirements For the degree of

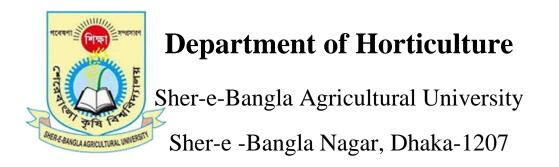
#### MASTER OF SCIENCE (MS) IN HORTICULTURE

**SEMESTER: JANUARY-JUNE, 2015** 

Approved by

Prof. AbulFaiz Md. Jamal Uddin(Ph.D.) Department of Horticulture SAU, Dhaka Supervisor Prof. Dr. Md. Ismail Hossain Department of Horticulture SAU, Dhaka Co-Supervisor

**Dr. TahminaMostarin** Chairman Examination Committee



Memo No.:

Dated:

# CERTIFICATE

This is to certify that the thesis entitled "EFFECTS OF FOLIAR GIBBERELLIC APPLICATION OF ACID AND MICRONUTRIENTS (Fe, Mn) ON GROWTH AND YIELD OF STRAWBERRY" submitted to the Department of Horticulture, Sher-e-Bangla Agricultural University, Dhaka, in partial fulfillment of the requirements for the degree of MASTER OF SCIENCE in **HORTICULTURE**, embodies the result of a piece of *bona fide* research work carried out by MD SHAHADAT HUSSAIN, Registration No. 09-03656 under my supervision and guidance. No part of the thesis has been submitted for any other degree or diploma.

I further certify that any help or source of information, received during the course of this investigation has been duly acknowledged.

Dated: June, 2015

Dhaka

Prof. AbulFaiz Md. Jamal Uddin(Ph.D.) Department of Horticulture SAU, Dhaka Supervisor

DEDICATED TO MY BELOVED PARENTS

#### ACKNOWLEDGEMENT

All praises to the "Almighty Allah" who enable me to complete a piece of research work and prepare this thesis for the degree of Master of Science (M.S.) in Horticulture.

I feel much pleasure to express my gratefulness, sincere appreciation and heartfelt liability to my venerable research supervisor and Chairman, **Prof. Dr. Abul Faiz Md. Jamal Uddin**, Department of Horticulture, Sher-e-Bangla Agricultural University (SAU), Dhaka-1207, Bangladesh for his scholastic guidance, support, encouragement, valuable suggestions and constructive criticism throughout the study period.

I also express my gratitude, gratefulness and thankfulness to reverend co-supervisor, **Prof. Dr. Md. Ismail Hossain** Department of Horticulture, Sher-e-Bangla Agricultural University (SAU), Dhaka-1207 for his constant inspiration, valuable suggestions, cordial help, heartiest co-operation and supports throughout the study period.

It is also an enormous pleasure for the author to express his cordial appreciation and thanks to all **respected teachers** of the Department of Horticulture, Sher-e-Bangla Agricultural University, for their encouragement and co-operation in various stages towards completion of this research work.

The author deeply acknowledges the profound dedication to his beloved **Father**, **Mother**, **Sisters** for their moral support, steadfast encouragement and continuous prayer in all phases of academic pursuit from the beginning to the completion of study successfully.

Finally, the author is deeply indebted to his friends and well-wishers specially **Mehraj Hasan, Md. Zohurul Kadir Roni, Shiam Haque and Md. Mofizur Rahman and** for their kind help, constant inspiration, co-operation and moral support which can never be forgotten.

The Author

### **TABLE OF CONTENTS**

CHAPTER	TITLE	PAGE NO
	ACKNOWLEDGEMENT	i
	TABLE OF CONTENTS	ii-iv
	LIST OF TABLES	v
	LIST OF FIGURES	vi
	LIST OF PLATES	vii
	LIST OF APPENDICES	viii
	ABBREVIATIONS AND ACRONYMS	ix
	ABSTRACT	X
Ι	INTRODUCTION	1-2
II	<b>REVIEW OF LITERATURE</b>	3-21
	2.1 Influences of $GA_3$	3-10
	2.2 Influences of micronutrients	10-21
	2.2.1 Iron related	10-14
	2.2.2 Manganese related	14-21
III	MATERIALS AND METHODS	22-31
	3.1 Experimental sites	22
	3.2 Climatic conditions	22
	3.3 Experimental Materials	22
	3.4 Methodology of Production	23
	3.4.1 Plot preparation	23
	3.4.2 Preparation of GA <sub>3</sub> solution	23
	3.4.3 Preparation of micronutrient solution	23
	3.4.4 Transplanting of plantlets	23
	3.4.5 Tagging of plants	23
	3.4.6 Design of the experiment	24

# TABLE OF CONTENTS (Cont.)

CHAPTER	TITL	E	PAGE NO
	3.4.7	Treatments of the experiment	24
	3.4.8	Application of the treatments	25
	3.4.9	Intercultural operations	25
	3.4.10	) Parameters	26
	3.5	Data collection	27
	3.5.1	Measurement of plant height	27
	3.5.2	Number of leaves	27
	3.5.3	Leaf area measurement	27
	3.5.4	Chlorophyll percentage	27
	3.5.5	Days to flowering, fruit setting and harvesting	27
	3.5.6	Measurement of fruit weights	27
	3.5.7	Measurement of fruit length and Diameter	28
	3.5.8	Measurement of Brix percentage	28
	3.5.9	Statistical analysis	28
IV	RESU	ULT AND DISCUSSION	31-58
	4.1	Plant Height	31
	4.2	Number of leaves	35
	4.3	Leaf area	38
	4.4	Chlorophyll percentage	39
	4.5	Days to first flowering	41
	4.6	Days to first fruit setting	42
	4.7	Days to first fruit harvesting	43
	4.8	Number of flower buds per plant	46
	4.9	Number of flowers per plant	47
	4.10	Number of fruits per plant	48

# TABLE OF CONTENT (Cont.)

CHAPTER	TITLE	PAGE NO
	4.11 Degree of brix (%)	49
	4.12 Fruit length	52
	4.13 Fruit diameter	53
	4.14 Single fruit weight	54
	4.15 Total fruit weight	55
V	SUMMARY AND CONCLUSION	59-63
	REFERENCES	64-76
	APPENDICES	77-79

## LIST OF TABLES

Table No	Title	Page No
1	Effect of GA <sub>3</sub> on growth related attributes of strawberry plants	44
2	Effect of micronutrients plants on growth related attributes of strawberry plants	44
3	Effect of treatment combinations plants on growth related attributes of strawberry plants	45
4	Effect of GA <sub>3</sub> plants on crop duration and reproductive production related attributes of strawberry plants	50
5	Effect of micronutrients plants on crop duration and reproductive production related attributes of strawberry plants	50
6	Effect of treatments combinationson crop duration and reproductive production related attributes of strawberry plants	51
7	Effect of GA <sub>3</sub> on quality and yield related attributes of strawberry plants	56
8	Effect of micronutrients on quality and yield related attributes of strawberry	56
9	Effect of treatments combinations on quality and yield related attributes of strawberry plants	57

#### LIST OF FIGURES

Table No	Title	Page No
1	Design and layout of the research work	29
2	Performance of $GA_3$ on plant height at different days after transplanting	33
3	Performance of micronutrients on plant height at different days after transplanting	33
4	Performance of Treatments combinations on Plant height at different days after transplanting	34
5	Performance of $GA_3$ on leaf number at different days after transplanting	36
6	Performance of micronutrients on leaf number at different days after transplanting	36
7	Performance of Treatments combination on leaf number at different days after transplanting	37

## LIST OF PLATES

Plate No	Title	Page No
1	Plate1: a. Measurement of chemical substances to prepare spray solution; b. Measurement of Plant height using Meter scale c. Measurement of Leaf area using CL-202 Leaf Area Meter (USA); d. Measurement of chlorophyll percentage using SPAD e. Measurement of Fruit weight using Electronic Precision Balance; f. Fruit length & diameter measurement using Digital Caliper -515 (DC- 515); g. Taking fruit mash for measuring brix; h. Measurement of percentage of brix using Portable Refractometer (ERMA, Tokyo, Japan)	30
2	Influence of GA <sub>3</sub> and micronutrients on size and shape of strawberry fruit	58

## LIST OF APPENDICES

Table No	Title	Page No
1	Monthly record of air temperature, relative humidity, rainfall and sunshine hour at experimental site during the period of experiment in field	77
2	Analysis of variances of the data on plant height (cm) at different days after transplanting (DAT) of strawberry	77
3	Analysis of variances of the data on number of leaves at different days after transplanting (DAT) of strawberry	78
4	Analysis of variances of the data on crop duration related attributes of strawberry	78
5	Analysis of variances of the data on growth and yield related attributes of strawberry	79

#### ABBREVIATIONS AND ACRONYMS

SAU	:Sher-e-Bangla Agricultural University
GA <sub>3</sub>	: Gibbrellic Acid
Fe	: Iron
Mn	: Manganese
TSS	: Total Soluble Solid
NAA	: Naphthalene Acetic acid
IAA	: Indole-3 Acetic Acid
pH	: Potential hydrogen
ppm	: Parts per million
DM	: Dry matter
AEZ	: Agro-Ecological Zone
ANOVA	: Analysis of Variance
df	: Degrees of freedom
CV%	: Percentage of Coefficient of Variation
LSD	: Least Significant Difference

# CHAPTER 1 INTRODUCTION

Strawberry (*Fragraria*× *annanasa*) is a very Delicious and nutritious exotic fruit in Bangladesh. It has protective effects against cancer diarrhoea, decentry, sluggish intestine, skin diseases etc. (Morgan, 2005). In climate like Bangladesh strawberry is well adapted but production as well as the quality is not satisfactory. In Bangladesh the winter season is shorter than what strawberry needs for better yield. The optimum temperature for strawberry production is  $15^{0}$ - $20^{0}$  C with six hours continuous sunlight. Due this reason strawberry in Bangladesh shows lower yield and quality. Higher temperature is harmful for strawberry cultivation. High temperature may decrease fruit setting by reducing pollen germination and/or tube growth, stigmatic receptivity, or ovule longevity (Raquel and Rebecca, 1998). So if we can minimize the temperature effect we can have a satisfactory yield.

GA<sub>3</sub> have a potential effect on growth and yield of plant. Ga<sub>3</sub> may minimize the temperature effects (Raquel & Rebecca, 1998). GA<sub>3</sub> substitutes for pollination and fertilization, high temperatures probably have a much less negative impact on GA<sub>3</sub> treated plants (Raquel and Rebecca, 1998). GA<sub>3</sub> enhances chlorophyll synthesis and increases efficiency of photosynthetic materials thus increases the rate of photosynthesis (Sardoei and Shahdadneghad, 2014). GA<sub>3</sub> also helps in translocation of the nutrients and food material prepared by leaves to the growing point. That GA<sub>3</sub> treatment increased the absorption and tissue accumulation of N, P, K and micronutrients (Eidand Abou-leila,2006). GA<sub>3</sub> increases cell division, causes cell enlargement thus causes tissues development and growth of the plant. GA<sub>3</sub> also increases flowering, fruit setting and the size of fruits (Williamson *et al.*, 1995).

Iron plays an important role in promoting vegetative growth, flowering, yield and quality of several fruits like lemon (Supriya*et al.*, 1993) and guava (Sheriff *et al.*, 2000). Iron deficiency chlorosis is a common nutritional disorder chiefly associated with high pH or calcareous soils affecting plants (Borowski and Michalek, 2011; Fernandez *et al.*, 2006). Iron deficiency impairs fruit quality and yield, and can ultimately lead to plant death (Alvarez-Fernandez *et al.*, 2003, 2006; Fernandez *et al.*, 2006). Manganese plays a key role in photosynthesis, as the photosystem II-water oxidizing system has an absolute Mn requirement. Adequate Mn is critical in this system. Manganese (Mn) acts as an enzyme activator for nitrogen assimilation. Impairment of lignin biosynthesis in Mn-deficient plants, especially in the roots, is associated with increased pathogenic attack, particularly soil-born fungi, because lignin serves as a barrier against pathogenic infection (Marschner, 1995).

The objective of the study is

To find out the effects of GA<sub>3</sub> and Iron-Manganese on growth and yield of strawberry.

# CHAPTER II REVIEW AND LITERATURE

Strawberry is one of the most popular fruit in the whole world also in Bangladesh. However, it is new fruit crop in Bangladesh but its demand and production area is increasing day by day. Strawberry is an herbaceous perennial plant, which can be grown as an annual or perennial crop under commercial cultivation. The plant comprises a shorten stem or crown from which arises leaves, runners, roots, auxiliary crowns and inflorescences.  $GA_3$  is a plant growth regulator which influences the growth and development of most of the crops. Other hand manganese and iron are essential micronutrient have also some stimulatory effect on various characters of plants. Some of important and informative works have so far been done in home and abroad related to this experimentation have been presented in this chapter.

#### 2.1 Influences of GA<sub>3</sub>

Miranda-stalder*et al.*, (1990) reported that GA3 enhances various morphological features and yield of strawberry (*Fragaria x. ananassa*) 'Sequóia'.

The beneficial effect of  $GA_3$  on different plants were recorded by Shedeed*et al.*, 1991 on croton plant, Eraki (1994) on Quen Elizabeth rose plants, Bedour *et al.*, (1994) on *Ocimum basillicum*, they concluded that gibberellic acid is used to regulating plant growth through increasing cell division and cell elongation. Azuma *et al.*, (1997) said  $GA_3$ , increases stem length, the number of flower per plant and induces fruit setting.

An experiment was conducted by Asghar *et al.*, (1997) and effect of GA<sub>3</sub>, Planofix (NAA) and Cultar (Paclobutrazol) on growth and yield of

okra was observed. GA<sub>3</sub> increased different growth and yield related characters. However, GA<sub>3</sub> also increased pod length and diameter.

AL- Rawi *et al.*, (1999) noticed that , the spraying of  $GA_3$  concentration (50 and 100 ppm) on fig trees cv. Aswod Diala at depressed period reduced the proportion of fruit cracking and increased the firmness, leaf area , total chlorophyll , percentage of carbohydrate .

Abo – Zaid (2000) conducted a research to study effects of  $GA_3$  on pear trees in Egypt. From which he experienced that, spraying of  $GA_3$  at conc. of (100 and 150 ppm) has increased the vegetative growth and fruit firmness.

An experiment was conducted at Abass *et al.*, (2009) to investigate the effects of pruning 50 % and spraying with N, Ca and GA<sub>3</sub> at conc. Of 0.3%, 1%, 200 mg/L each other in single way or combination on the leaf area, total chlorophyll, percentage of carbohydrate, calcium pictate, Firmness, type of cracking and total cracking on ripe Fruits of Fig cv. Aswod Diala. Results indicated that Ca and GA<sub>3</sub> in single way or combination together with N produced a significant increase in leaf area, total chlorophyll content,f ruit percentage of carbohydrate, calcium pictate, Firmness and reducing percentage of type of cracking and total cracking compared with control treatment. The treatment of  $(P + N + Ca + GA_3)$  was significantly increased leaf area, total chlorophyll, percentage of carbohydrate, calcium pictate, Firmness.

The effect of gibberellic acid (GA<sub>3</sub>) on the vegetative growth, flowering characteristics and yield of three strawberry cultivars were investigated, by Paroussi *et al.*, (2002). He experienced that all GA<sub>3</sub> application increased petiole length and leaf area of the strawberry plants and reduced time needed for inflorescence emergence, accelerated flowering and increased the number of flower buds and open flowers in most growing conditions. GA<sub>3</sub> 200 mg/l increased the percentage of aborted

flowers plus malformed fruits, resulting in a significant decrease in total marketable yield.

 $GA_3$  is an essential growth hormone known to be actively involved in various physiological activities such as growth, flowering, and ion transport (Takei *et al.* 2002, Khan and Samiullah, 2003).

El-Sabagh and Mostafa (2003) in their work on carnation cv. "Red sim" demonstrated that gibberellic acid foliar application surprisingly affected plant growth and its subsequent flower production potential

The effect of growth hormones on the morphology of shoot of lentil was examined by Naeem *et al.*, (2004). Different concentrations of hormone were used.  $GA_3$  showed a marked elongation in the length of shoot and increase in the number of internodes and compound leaves. The combined dose of  $GA_3$ +IAA,  $GA_3$ +kinetin and  $GA_3$ +IAA+kinetin showed a significant increase in length and number of internodes as well as in the number of compound leaves. In  $GA_3$  treated plants, early flowering with higher number of floral buds was recorded. The mixed doses of  $GA_3$  with IAA and kinetin revealed early flowering.

Morales-Payan (2005) reported that  $GA_3$  application significantly affected leaves fresh and dry weight of *Coleus amboinicus Lour*. At the same time, Gul *et al.*, (2006) noted that  $GA_3$  foliar spray enhanced the height and ornamental wealth of *Araucaria heterophylla* plants.

 $GA_3$  is a natural growth hormone and is a part of a type of plant hormones called gibberellins.  $GA_3$  promotes cell division and a number of plant development mechanisms and encourages numerous desirable effects such as plant height, uniform flowering, reduced time to flowering and increased flower number and size (Srivastava and Srivastava, 2007). Two field experiments were carried out by Abdel–Moutyand El-Greadly (2008) during the two successive seasons of 2005 and 2006. To observe the effects of  $GA_3$  on growth and yield characteristics of okra. The obtained results indicated that The application 3 of  $GA_3$  as foliar spray with 50 ppm gained the better plant growth and pods yield as well as its physical and chemical properties.

Fathonah and Sugiyarto (2009). Studied the effects of IAA and  $GA_3$  toward the growing and saponin content of purwaceng (*Pimpinella alpina*). The result showed that giving IAA and  $GA_3$  differently affect the growth *P. alpina*. In variable of the height, the optimal wet weight and dry weight of the plant in  $GA_3$  treatment optimum number of leaves in found in 50 ppm whereas the leave width in IAA treatment was 200 ppm.

Sharma and Singh (2009) to observe the effects of foliar application of gibberellic acid on vegetative growth, flowering, fruiting and various disorders in 'Chandler' strawberry. Findings showed that  $GA_3$  (75 ppm) has favorably influenced all vegetative attributes of 'Chandler' strawberry over control. Similarly, fruit set was increased, and production of malformed and button berries was reduced, but albinism remained unchanged. Although individual berry weight was slightly reduced, but fruit number, total as well as marketable yield was increased tremendously over control with no adverse effect on fruit quality parameters. In all, spraying  $GA_3$  both during was much more effective in achieving the desirable results than single application of  $GA_3$  either during mid-November or mid-February.

Rasheed (2010) carried out an experiment to investigate the influence of foliar sprays with Gibberellic Acid (GA<sub>3</sub>) and Benzyladenin (BA) in growth a yield of Strawberry plant. Three experimental treatments was included a three level of Gibberellic Acid 0, 150, 300 mg/l and three level of Benzyladenin 0, 900, 1800 mg/l. The concentration of 300mg/L

GA<sub>3</sub> significantly superior than the control treatment on the height of plant, length of runner, Length of first internode of the runner, number of runner per plant, number of plantlet per runner, leaf area per plant, number of leave as per plant and also increased leaves content of nitrogen and phosphorus in treated plants. He also showed that GA<sub>3</sub> at a rate of 300 mg/L induced a significant increase in the length of the flower punch and the number of the flower punches per plant, the number of flowers per plant, the number of fruits per plant as compared with the control. Treating Strawberry with GA<sub>3</sub> at 150 mg/L significantly gave the longest fruits while GA<sub>3</sub> at 300 mg/L significantly gave the highest yield. Strawberry with GA<sub>3</sub> and BA significantly increased the percentage of the dry matter, T.S.S, T.S.S/total acidity, total carbohydrate, protein content and tannins while decreased the percentage of acidity in the fruits. Treating Strawberry plants with GA<sub>3</sub> and BA and the interaction increased fruiting earlier than control treatment

An experiment was conducted by Rashid (2010) to conclude the effect of  $GA_3$  on onion, He experienced that  $GA_3$  with concentration of 100 ppm increased plant height, leaf number and different bulb related attributes. He sensed a positive effect of  $GA_3$  on onion growth and yield.

Hassanpouraghdam *et al.*, (2011) conducted an experiment with following treatments: control (foliar spray with distilled water),  $GA_3$  foliar application at 100, 200 and 300 mg/l plus foliar spray with formulated  $GA_3$  tablet prepared at 100 mg/l concentrations in Lavender. The results showed that the highest amounts for volatile oil content and yield shoed by 300 mg/l  $GA_3$  treatment. It was also observed that  $GA_3$  produces higher amount of volatile acid production, chlorophyll percentage and leave fresh weight.

Abbas (2011) conducted an experiment to examine the effects of  $GA_3$  on carrot. In using the  $GA_3$  concentration at (50 ppm) led to increase

significantly the studied characteristics particularly plant height cm, number of branch/ plant, number of flower/ plant, shoot fresh weight, fresh weight of biological weight, shoot dry weight, dry weight of biological weight gm/plant, chlorophyll content, when compared with the other concentrations levels and controlling plants. And GA<sub>3</sub> decreases significantly some of the studied characteristics as root fresh weight, root dry weight and soluble carbohydrate which that compared with the controlling plants.

Roy and Nasiruddin (2011) conducted an experiment to study the effect of GA<sub>3</sub> on growth and yield of cabbage consisted of four concentrations of GA<sub>3</sub>, viz., 0, 25, 50 and 75 ppm. Significantly the minimum number of days to head formation (43.54 days) and maturity (69.95 days), highest diameter (23.81 cm) highest yield (45.22 kg/plot and 104.66 t/ha) was recorded with 50 ppm GA<sub>3</sub> while control (0 ppm GA<sub>3</sub>) treatment gave the inferior result.

Effects of day-length and  $GA_3$  on flowering and endogenous hormone levels during flowering process of *Rhynchostylisgigantea* (Lindl.) Ridl. were studied. It was observed that  $GA_3$  had effects only on number of leaves per plant. Where  $GA_3$  seemed to drop t-ZR. The reducing ABA and increasing t-ZR in leaf and/ or shoot might be related to flower buds initiation and early flowering of *R. gigantea*, especially. (Phengphachanh *et al.*, 2011).

Jamal Uddin *et al.*, (2012) conducted an experiment to study the responses of gibberellic acid concentrations on the growth and yield of strawberry germplasm at Horticulture Farm, Sher-e-Bangla Agricultural University. The experiment consisted of different GA<sub>3</sub> concentrations viz. control, 50 ppm, 75 ppm and 100 ppm. Tallest plant (31.4 cm), the maximum number of leaves (11.1), maximum leaf area (64.5 cm<sup>2</sup>), maximum number of flower bud (30.0) and highest number of flower (28.7) was recorded from 75 ppm GA<sub>3</sub>treated strawberry plant.

Maximum number of fruits (25.9/plant), fruit weight (13.2 g) and yield (336.6 g) per plant were found with 75 ppm  $GA_3$  application, whereas the minimum was recorded in control. Foliar application with 75 ppm  $GA_3$  showed the best performance on growth and yield of strawberry. Application of  $GA_3$  also increased the sweetness of the berries in comparison to control.

Turkyilmaz (2012) suggested that gibberellic acids increased seed germination, the length, fresh and dry weight of the root and shoot, chlorophyll and carotenoid contents of wheat under different saline condition.

Ayyub *et al.*, (2013) conducted an experiment and found that application of  $GA_3(100 \text{ mg/Kg})$  at different growth stages of okra predominantly boosted the stem elongation, number of leaves per plant, number of pods per plant, number of seeds per pod, seed weight and seed yield. He concluded that foliar application of  $GA_3$  may be an effective strategy for maximizing the growth and yield of okra.

Asadi *et al.*, (2013) Gibberellins have important role in several important biochemical and morphogenetic responses in plants. Treatments including:  $GA_3$  (0, 25 and 50 mg/L) arranged in a completely randomized design with 4 replications. The effect of  $GA_3$  applications were evaluated on yield, flowering and vegetative characteristics. Marketable yield, Square meter yield, average fruit weight, fertilized flowers and not fertilized flower, Leaf and branch crown, did not affect by  $GA_3$  application significantly, while number flower on inflorescence and Runner significantly increased.

Shahid *et al.*, (2013) conducted an experiment on where different concentrations (0, 50, 100 & 200 ppm) of gibberellic acid (GA<sub>3</sub>) and naphthalene acetic acid (NAA), alone or in combinations were sprayed on okra The number of leaves per plant and plant height number of

podsper plant, pod length, pod fresh and dry weight, seed yield and seed quality was maximum in plants receiving foliar spray of both  $GA_3$  and NAA @ 200+200 ppm.

Lolaei *et al.*, (2013) conducted an experiment to study the effect of gibberellic acid (GA<sub>3</sub> on the strawberry yield and fruit quality. Results indicated that the treatment of gibberellic acid (150) ppm have the greatest effect on the amount of leaf number, and fruit number. Gibberellic acid (GA<sub>3</sub>) spray at 50, 100 and 150 ppm increased fruit weight compared to the control. GA<sub>3</sub> spray delayed fruit ripening, as reflected by lower T.S.S. contain.

Khunte *et al.*, (2014) conducted an experiment to observe the effects of different growth regulator on strawberry. He experienced that all the doses of  $GA_3$  (100 ppm, 150 ppm, 200 ppm) treatments increased fruit size, specific gravity etc.

Sardoei and Shahdadneghad (2014) conducted an experiment to evaluate the effect of gibberellic acid on photosynthetic pigments of marigold (*Calendula officinalis* L.). It was observed that  $GA_3$  significantly increased the photosynthetic pigments (Chlorophyll a and Chlorophyll b) up to the concentration of 250 mg/L<sup>-</sup>

Kazemi (2014) carried out an experiment to investigate the effect of 2 levels of gibberellic acid ( $10^{-4}$  and  $10^{-8}$ ) and 2 levels of potassium nitrate (6 and 8 mM) spray on the growth, leaf NPK content, yield and quality parameters of tomato. The application of gibberellic acid and potassium alone or in combination increased plant height, number of branches, number flowers per cluster, number fruits per cluster and faster fruit growth in addition to increasing fruit number, fruit firmness, weight and yield. The chlorophyll content, leaf NPK content, blossomend rot and nitrate reductase activity were not affected by application of GA<sub>3</sub> alone or in combination, With regard to fruit quality, the application of GA<sub>3</sub> at

 $10^{-8}$ mM, 8 mM potassium nitrate and  $10^{-8}$ mM GA<sub>3</sub>+ 8 mM potassium nitrate increased fruit lycopene content, total soluble solids, vitamin C and titratable acidity compared with the control treatment.

#### **2.2 Influences of micronutrients**

#### 2.2.1 Iron related

Iron plays an important role in the synthesis of chlorophyll and also helps in the absorption of other nutrients. As a constituent of chlorophyll and cytochrome, it regulates respiration, photosynthesis, reduction of nitrate and sulphate. Micronutrients such as zinc and iron play an important role in promoting vegetative growth, flowering, yield and quality of several fruits like lemon (Supriya *et al.*, 1993) and guava (Sheriff *et al.*, 2000).

Chaturvedi *et al.*, (2005) concluded that application of ferrous sulphate at 0.2 percent with zinc sulphate at 0.4 per cent in strawberry increased the number of leaves (29.93 and 23.24), flowers (2.22 and 3.33), fruit set (2.6 and 2.8), fruits (16.10 and 16.88) and fruit yield (133.82 and 140.47g) per plant; plant height (18.85 and 18.28 cm) and ascorbic acid content (66.1 and 65.94 mg). Increase in fruit weight (8.12 and 7.98g) and acidity (0.97 and 0.96%), TSS content (9.42 and 9.330 Brix) of fruits were also found with 0.2 per cent of ferrous sulphate and 0.4 per cent of zinc sulphate. The number of runners also increased with the 0.4 per cent zinc sulphate. Higher concentration of zinc sulphate resulted in enhanced shelf life of fruits (2.95 days) at ambient temperature. On the other hand, higher concentration of ferrous sulphate had toxic effect on the plant and retarded the growth, yield and quality attributes.

Abbas *et al.*, (2009) conducted a field experiments to study the impact of trace elements on nutrient uptake and yield of wheat. Micronutrient, i.e. Fe was applied @ 0, 4, 8, 12 and 16 kg/ha alone as well as combined in a same trial, in the form of Iron sulphate. Results showed application of Fe showed a significant response to wheat at lower rates. High rates of Fe reduced or did not affect the growth and yield contributing parameters. The best results were obtained when applied Fe @ 12 Kg/ha with recommended NPK. Increasing rates of Fe dose up to 12 kg/ha increased grain yield while higher rate did not have any significant effect.

An experiment was conducted by Rotaruto (2011) to investigate the effects of P and Fe application on the biomass production and nutrient status of two soybean (*Glycine max. L.*) The results showed that combined application of P and Fe increased dry matter production and nutrient acquisition for both soybean cultivars. Concentrations of Fe in leaves differed significantly among cultivars at both sufficient and insufficient mineral nutrition. It demonstrated that there was a positive effect of P and Fe adequate nutrition on plant growth and nutrient status.

Davarpanah *et al.*, (2013) effect foliar application of Fe-EDDHA on yield and some quantitative and qualitative characteristics of Iranian pomegranate (CV. Malas-e-Saveh) were assessed. Results show that 2000 mg/L of foliar iron concentration have statistically differences with controls on Yield, Fruit Number, Fruit size, Total soluble solids (TSS), Total soluble solids to titratable acidity (TSS/TA) and dry weight in conclusion foliar iron with concentration of 2000 mg/L could increase the performance, the number of fruit per tree, fruit size, total soluble solids and dry weight in Pomegranate trees.

A study was conducted by Aboutalebi and Hassanzadeh (2013) to understand the effects of iron and zinc on sweet lime (*Citrus limmetta*). Results showed that treatments had significant effect on characteristics as fruit volume, yield, vitamin-C, total acid, fruit peel water percent and leaf iron and zinc content. It was recommend as 10 mg/L iron and zinc sulfates during June to improve the quality and quantity characteristics and yield of sweet lime.

- 25 -

Pena-Olmos *et al.*, (2014) carried out an experiment under greenhouse conditions in Tunja (Colombia) in order to evaluate the effect of Fe<sup>2+</sup> toxicity on the growth of broccoli plants. The total DM decreased drastically in the plants subjected to excess Fe2+, the growth indices progressively decreased with increases in the Fe<sup>2+</sup> concentrations in the substrate and the distribution of DM in the organs varied as a function of the needs of the plants, with 15.85 and 11.10% less DM in the roots of the plants subjected to Fe<sup>2+</sup> than in the control plants, at 100 and 250 mg/L, respectively.

Pingoliya *et al*, (2014) conducted a review experiment to study the effects of iron application on wheat. It was observed that a little amount of iron enhanced the growth, yield and quality of chick pea.

An experiment by Kazemi (2014) was conducted to observe the effect of foliar application of iron, calcium and zinc sulfate reproductive growth, yield and some qualitative characteristics of strawberry fruit were investigated. As result has shown iron, calcium and zinc sulfate increased dry weight, leaf area, length of roots of strawberry. Sprays of iron at 1000 mg/L combination with zinc and calcium improved number of flowers, weight of primary and secondary fruit. In general, spraying iron at 1000 mg/L with zinc sulfate at 150 mg/L, and calcium at 10 mM concentration was recommended for increasing the strawberry yield.

A Field experiments were carried out by Eleyan *et al.*, (2014) to study the effect of foliar application of iron on growth, yield and fiber quality of some cotton cultivars. The results showed that cultivars significantly varied in studied parameters except position of the first sympodial node, fiber strength in both seasons and each of boll weight in the first season and earliness in second season. Foliar application of iron indicated marked improvement and produced significant effect on increasing plant height, sympodial branches, bolls number, boll weight, seed cotton yield. The data revealed that, the application of iron at 200 mg/L recorded the maximum growth, yield and quality properties in the most examined treatments

Webb and Hallas (2015) have shown that restriction of the iron supply can cause marked reduction in growth and crop yield of strawberry before the onset of characteristic symptoms of iron deficiency. Fruit yield was reduced some 40% in control than that of adequately supplied with iron. Iron content of dry leaf, leaf was increased. Five of these (zinc, manganese, copper, magnesium, potassium) showed a decrease in percentage content in dry leaf matter as growth increased. Nitrogen and phosphorus contents did not vary too much, but the calcium content in the leaf showed a steady in Grease in percentage content as growth increased.

Incesu *et al.*, (2015) observed that from an experiment that Control plants produced the most leaf area, whereas plants grown without Fe with a concentration of produced the least. Significant differences in SPAD and iron chlorosis scale was found in iron treatments.

Zain *et al.*, (2015) conducted an experiment to evaluate the wheat performance by foliar application of micronutrients. Results showed that foliar application of micronutrients substantially improved plant height, spike length cm, spikelets/spike, grains/spike, test weight, Tillers/m<sup>2</sup>, grain and biological as well as harvest index of wheat. Among treatments, foliar application of FeSO<sub>4</sub> + ZnSO<sub>4</sub> + MnSO<sub>4</sub> remained comparatively better regarding yield related attributes of wheat.

According to Rout and Sahoo (2015) Iron is an essential micronutrient for almost all living organisms because of it plays critical role in metabolic processes such as DNA synthesis, respiration, and photosynthesis. Further, many metabolic pathways are activated by iron, and it is a prosthetic group constituent of many enzymes. An imbalance between the solubility of iron in soil and the demand for iron by the plant are the primary causes of iron chlorosis. It serves as a component of many vital enzymes such as cytochromes of the electron transport chain, and it is thus required for a wide range of biological functions. In plants, iron is involved in the synthesis of chlorophyll, and it is essential for the maintenance of chloroplast structure and function

#### 2.2.2 Manganese related

Moreover manganese acts as an activator of many enzymes, (more than 35 different enzymes). Manganese has important role on activates several enzymes which involve to oxidation reactions, carboxylation, carbohydrates metabolism, phosphorus reactions and citric acid cycle. Of the most important these enzymes, protein manganese in Photosystem II and superoxide dismutase can be pointed. There is more than 90% of superoxide dismutase in chloroplasts which about 4 to 5 percent of it is in mitochondria (Mukhopadhyay and Sharma, 1991; Jackson *et al.*, 1978).

It is commonly accepted that floral and fruiting organs are especially sensitive to Mn deficiency due to limited supply through the phloem and xylem (Marschner, 1995). There is a much higher demand for Mn and other micronutrients during the generative growth (flowering and seed set) even if the Mn level is in the adequate range (Reuter et al., 1988).

Broschat (1991) stated that with foliar application of four soluble Mn sources, only manganese sulfate consistently increased Mn concentrations in the pygmy date palm leaves.

Mn is required in both lower and high plants for the Hill reaction – the water splitting and oxygen evolving system in photosynthesis. Photosystem II contains a Mangano protein which catalyses the early stages of O2 evolution. Exogenous application of manganese in

- 28 -

adequate amount may result an increase in photosynthetic activity and growth rate of cells (Cramer and Nowak, 1992).

Foliar Mn application increases fruit set and yield in many plant species including soybean, wheat, sorghum, corn, wheat, and lupins (Mascagni and Cox, 1985 and Modaihsh, 1997).

Brennan, 1996 in a field experiment compared the responses of narrowleafed sweet lupins (*Lupinus angustifolius* L.) to foliar sprays of different sources of manganese (Mn) in three years at six sites in Western Australia. The relative effectiveness of manganese chelate (EDTA; 14% Mn) and manganese sulfate (25% Mn) applied as foliar sprays for alleviating Mn deficiency of lupins was assessed. He found Manganese chelate, manganese sulfate, and the Mangasol sprays were equally effective. For all sources, 1.0 kg Mn/ha sprayed on the foliage was required to produce maximum seed yield and reduce split seed to an acceptable level (<4%). In all years, manganese sulfate banded with the seed produced similar seed yields as Mn sprayed on the foliage.

The function of Mn at the cellular level of plant is to bind firmly to lamellae of chloroplast, possibly to the outer surface of thylakoid membranes, affecting the chloroplast structure and photosynthesis (Lidon and Teixeira, 2000).

Manganese deficiency causes low pollen fertility and shortage of carbohydrates supply for fruit and seed development (Sharma *et al.*, 1991).Foliar application of Mn is used mainly to correct Mn deficiency during the early seedling establishment and during reproductive growth (Bergmann, 1992). Thus, Mn has two roles in the plant metabolic processes: as an essential micronutrient and as a toxic element when it is in excess (Kochian*et al.*, 2004; Ducic and Polle, 2005).

This investigation was carried out during 2001 and 2002 growing seasons by El-Seginy *et al.*, (2003) on Anna apple trees aiming to study

the effect of foliar sprays with gibberellin and a mixture of chelated (Fe, Zn and Mn) alone or in combination on fruit set, fruit drop percentage, some leaf mineral content, yield and fruit quality. Results revealed that, mixture of chelated Fe, Zn and Mn treatments with Ga3 influenced fruit set and reduced fruit drop significantly. Yield as weight or number of fruits/tree, as well as fruit quality (average fruit weight, firmness, TSS, acidity and total sugar) were generally improved under all treatments as compared with the control.

Study carried out by Teixeira *et al.*, (2004) to see the effects of the leaf application of Mn and Zn rates were evaluated. There were of five rates of Mn(0, 75, 150, 300, and 600 g/ha) and five rates of Zn (0, 50, 100, 200, and 400 / ha) applied via leaves at the 25th day, or both alternatively parceled at 25 and 35 days after emergence (DAE). The combined application of Mn and Zn caused an increase in plant height, primary yield components as number of grains per pod, number of pods per plant, and productivity itself. The maximum technical efficiency was obtained with 315 g/ha Mn and 280 g/ha Zn for a bean productivity corresponding to 60% above control.

According to results of some experiments on apple trees (Thalheimer and Paoli, 2002) and orange trees (Papadakis *et al*, 2005), foliar application of manganese sulfate was more effective than manganese chelate in increasing leaf Mn concentrations.

Soil application of Mn is problematic, since its efficiency depends on many soil factors, including soil pH. A suitable method for the correction and /or prevention of Mn deficiency in plants is the foliar application of ionic or chelated solution forms of this nutrient (Papadakis *et al*, 2007).

El-Sheikh *et al.*, (2007) found that Florida Prince and Desert Red peach trees were sprayed once, twice and thrice a year with combinations of

chelate at the rate 0.7g/L Fe, 0.3 g/L Zn and 0.3 g/L Mn led in improving chlorophylls (a, b) content and increase in yield, fruit weight, fruit size and fruit firmness.

Naiema (2008) mentioned that the treatment of Le-Conte pear trees with 3.6 % chelated microelements (Zn, Fe and Mn) gave an increase in fruit weight, fruit size and yield.

Al-Hawezi (2008) conducted an experiment to observe the effect of Mn on grapeberry. He found that foliar spraying of Mn increased TSS in grape berry.

Dordas (2009) found that manganese application increased the chlorophyll content and number of fruit per plant compared with the control treatment with no difference between the two rates of Mn, but it did not affect the mean fruit weight.

An investigation was carried out by Hassan *et al.*, (2010) on "Hollywood" plum trees Sendyon village, Kalubia governorate, Egypt; Aiming to study the effect of foliar sprays with Aminofert, gibberellins, and a mixture of Fe, Zn, and Mn alone or in combination of  $GA_3$  + Aminofert or  $GA_3$  + a mixture of chelated "Fe, Zn, and Mn" on fruit set, yield, fruit quality, and leaf mineral content. All the treatments increased significantly fruit set, yield as weight; or number of fruits/tree, as well as, fruit characteristics (Firmness, TSS, Flesh thickness, and Acidity) were improved under all treatments as compared to the control.

Tavassoli *et al.*, (2010) conducted an experiment to investigate zinc (Zn) and manganese (Mn) nutrition effects on greenhouse tomato (*Lycopersicon esculentum* Mill. cv. HAMRA) in a perlite-containing media. Results showed that the highest fresh-fruit yield, fruit and leaf dry matter and content of Mn and Zn in fruit were obtained from single or combined application of Mn and Zn in concentrations equal to the full Hoagland's nutrient solution. In addition, Zn and Mn nutrition

significantly affected the fruit concentrations of crude protein, nitrogen and phosphorus, while the effect of these treatments on fruit size of tomato was not significant.

Manganese is one of the main micronutrients, which has an important role in plant as a component of enzymes involved in photosynthesis and other processes. Manganese is part of an important antioxidant (superoxide dismutase) structure that protects plant cells by deactivating free radicals which can destroy plant tissue. Manganese plays vital roles in photosynthesis, as a structural component of the Photosystem II watersplitting protein. It also serves as electron storage and delivery to the chlorophyll reaction centers (Diedrick, 2010; Millaleo*et al.*, 2010).

Manganese plays an important role in chlorophyll production and its presence is essential in Photosystem II, also involved in cell division and plant growth. RNA polymerase is activated by manganese. Manganese has an effective role in lipids metabolism. (Mousavi *et al.*, 2011)

Experiments were conducted Jabeen and Ahmed (2011) effects of exogenous application of some essential micronutrients (B and Mn) through foliar spray against the adverse effects of salt stress on growth and biochemical activities of sunflower plants. Foliar applications of B through H<sub>3</sub>BO<sub>3</sub> and Mn through MnCl<sub>2</sub> and their mixture were found to improve all the studied growth parameters and biochemical activities of sunflower plant irrespective to their growth under non-saline or saline conditions. The growth and yield component as a result of the mixture of foliar spray was higher than spray of single element.

Effects of foliar sprays of zinc and manganese sulfates on the fruit yield and quality as well as leaf nutrients concentration of pomegranate were studied by Hasani *et al.*, (2012) growing season in an orchard. Zinc and manganese sulfates were applied two times at the rate of 0, 0.3 and 0.6 percent under a factorial design on the base of completely randomized blocks. Mn sprays had positive significant effects on the fruit yield, the aril/peel ratio, TSS, weight of 100 arils, juice content of arils, anthocyanin index, fruit diameter and leaf area.

Yousefi and Zandi (2012) carried out an experiment to determine the response of pumpkin (*Cucurbita pepo* L.) to zinc and manganese fertilizers at Agricultural Research Farm of Qazvin, Iran during 2011. Subplots, which consisted of split plots, comprised of four foliar application levels (no spray application as control, Zn as ZnSo4, Mn as MnSo4 and Zn+Mn) of micronutrients at flowering stage. Seed number, seed yield, fruit yield and oil content of pumpkin showed significant response to foliar spray of Mn and Zn. The highest seed yield (797 kg/ha) was obtained from foliar spray of Zn+Mn.

Yasari (2012) found that plant height decreased but mowing height increased when manganese was applied. These results also confirmed that the number of axillary shoots increased when Mn singly or in combination with P, Zn were applied to the soil. With an increase in the application rates of manganese, it was observed that seed yield, like other components of yield, exhibited a rising trend, so that comparison of the means revealed that the lowest seed yield was recorded in control and that the largest seed yield was achieved when the maximum rates of phosphorous, manganese, and zinc combinedly used.

Eiada *et al.*, (2013) carried out at a study on pomegranate orchard, Horticultural Station Al-mahaweel, in the province of Babylon. It was aimed to investigate the influence of spraying manganese and zinc solutions on 12 years old trees of Salemy pomegranate cultivar. Manganese was applied with four levels i.e., 0, 20, 40 and 60mg/L. The obtained results showed that 60 mg/l manganese with 3% zinc recorded the highest leaf area, chlorophyll content, fruit set and the highest fruit weight. Whereas, the lowest values of these parameters were recorded with control treatment. Also, Mn with Zn gave the lowest value of splitting fruit.

Asadollahi and Mozaffari (2013) carried out an experiment to investigate the effect of manganese (Mn) and salinity on some growth traits and chemical composition of pistachio (*Pistaciavera* L.) seedlings with two factors of salinity (0, 75, 150, 225 and 300mM NaCl) and Mn (0, 12, 24 and 36  $\mu$ M Mn from MnSO<sub>4</sub> source). Results showed that application of 12 and 24  $\mu$ M Mn increased dry weight of shoots and leaf number by 29 and 24 percent in comparison with zero level of Mn, respectively. Application of Mn increased Mn, Zn, P and K concentration. Overall results of this research showed that salinity reduced vegetative growth, and since Mn has positive effects on some growth traits.

Abdallah and Hana (2013) studied the response of Giza 90 and Giza 92 cotton cultivars to foliar application of a combined of each of iron, manganese and zinc. The resultsshowedthatcultivars significantly varied in each of plant height, number of sympodial branches per plant.

Yadegari (2013) Conducted an experiment to study the effect of Fe, Zn, Cu and Mn foliar applications in Borago on yield and essence production. Results showed that Mn, Fe, Zn, and Cu had the significant effectiveness in percentage of essence, DPPH, carotenoids, flavonoids, phenols, weight of fresh and dry root matter, number of flower, and weight of dry and fresh of flower and weight of dry and fresh shoot matter. Combinations of 400ppm of Fe, Zn, Cu and Mn (produced the greatest amounts in most of measured characters. The most weight of dry flower and number of flower per plant were 14.8, 16.8 gr and 10.9, 13.9 in 1st and 2nd year and made by combination of Mn, Fe, Zn, and Cu treatment. Eleyan *et al.*, (2014) conducted a Field experiments to study the effect of foliar application of manganese and iron on growth, yield and fiber quality of some cotton cultivar. Treatments five foliar applications of micronutrients (0, 100 and 200mgl-1 for both manganese, and iron) were applied in sub-plots. Foliar application of manganese and ironboth indicated marked improvement and produced significant effect (P  $\leq$ 0.05) on increasing plant height, sympodial branches, earliness in response, bolls number, boll weight, seed cotton yield. Alsothe data revealed that, the application of manganese and iron at 200 mgl-1recorded the maximum growth, yield and quality properties in the most examined treatments.

This experiment was conducted by Ali *et al.*, (2014) to study the effect of foliar spray of micronutrients on quality of peach fruits at Horticulture Farm, University of Agriculture Peshawar during 2010. The treatments were Zn, Cu, Fe, Mn, B The fruit quality was evaluated and maximum fruit length, diameter and yield were noted in Mn + Zn + Cu + Fe + B. The juice pH decreased and the juice acidity increased in a linear fashion after foliar spray of micronutrients. The total soluble solids of fresh fruit juice ranged 7.01% - 8.88% and vitamin C ranged from 4.80% - 7.90% after foliar spray.

## **CHAPTER III**

# MATERIALS AND METHODS

This chapter includes the information regarding methodology that was used in execution of the experiment. It contains a short description of location of the experimental site, climatic condition, materials used for the experiment, treatments of the experiment, data collection procedure and statistical analysis etc.

#### **3.1 Experimental sites**

The experiment was conducted at Horticulture Farm, Sher-e-Bangla Agricultural University, Dhaka, during the period from July 2014 to March 2015. Location of the site is  $23^{0}74'$  N latitude and  $90^{0}35'$  E longitudes with an elevation of 8 meter from sea level (UNDP - FAO, 1988) in Agro-Ecological Zone of Madhupur Tract (AEZ No. 28).

#### **3.2 Climatic conditions**

Experimental site was located in the subtropical monsoon climatic zone, set apart by heavy rainfall during the months from May to September (Kharif season) and scantly of rainfall during the rest of the year (Rabi season). Plenty of sunshine and moderate low temperature prevails during October to March (Rabi season), which is suitable for strawberry growing in Bangladesh.

#### **3.3. Experimental Materials**

Plantlets of the strawberry cultivar (Festival) have been collected from the tissue culture laboratory, BRAC. On the other hand, GA<sub>3</sub> and micronutrients (Iron and Manganese) have been collected from 2a-Biotech Lab, Sher-e-Bamgla Agricultural University, Sher-e-bangla Nagar, Dhaka-1207.

#### 3.4. Methodology of Production

#### 3.4.1. Pot preparation

The experiment was pot experiment conducted in the Horticultural farm of Sher-e- Bangla Agricultural University. First of all pots having height of 10 inch and diameter of 12 inch was collected from a local shop at Mirpur -10, Dhaka. Then the soil was prepared outside of the pot mixing soil, compost, sand in a proportion of 2:1:1. Mixed fertilizer of N, P, K and S was added to the soil during preparation. Then pot was filled with the prepared soil.

#### 3.4.2. Preparation of GA<sub>3</sub>spray solution

Dry powdery formulated  $GA_3$  was used to make  $GA_3$  spray solution. First 150 mg of  $GA_3$  was mixed in 10 ml of ethanol. Then the primary solution was taken in a sprayer of one liter. And then the sprayer was fill up to the mark to make 150 ppm solution. (Plate 1a)

#### **3.4.3Preparation of micronutrient solution**

150 mg each of the Crystal formulated micronutrients (FeSO<sub>4</sub>for Iron and MnSO<sub>4</sub>for manganese) were measured by Electronic Precision Balance. Then each of the micronutrients were taken in a 1L hand sprayer. 100 to 150 ml water was added first and mixed thoroughly. Then the sprayer was filled up to the mark.

#### 3.4.4. Transplanting of plantlets

108 runners were settled up for transplanting. Runners were transplanted in such a way that crown does not go much under soil or does not remain in shallow. Runners were planted in pot on November 2015.

#### **3.4.5.** Tagging of plants

Plants were tagged on November 2014 using card.

## 3.4.6. Design of the experiment

The experimental design was Completely Randomized Design (CRD). There were 9 treatments and 3 replication of this experiment.

#### 3.4.7. Treatments of the experiment

## Factor- A: Frequency of Gibberellic Acid application (G)

GA<sub>3</sub> employed on experiment are given below

G<sub>0</sub>- Control (Spraying water)

G<sub>1</sub>- GA<sub>3</sub>Once spray at 15 Days after Transplanting @ 150 ppm

G<sub>2</sub>- GA<sub>3</sub>Twice spray at 15 and 30 Days after Transplanting @ 150 ppm

## Factor- B: Micronutrients (M)

Micronutrients employed on experiment are given below

M<sub>0</sub>- Control (Spraying water)

M<sub>1</sub>- Foliar spray of Iron as @ 150 ppm

M<sub>2</sub>- Foliar spray of Manganese @150 ppm

Factor- B			
	Control	Iron	Manganese
Factor- A	( <b>M</b> <sub>0</sub> )	( <b>M</b> <sub>1</sub> )	( <b>M</b> <sub>2</sub> )
Control (G <sub>0</sub> )	$G_0M_0$	$G_0M_1$	$G_0M_2$
GA <sub>3</sub> Once spray (G <sub>1</sub> )	G <sub>1</sub> M <sub>0</sub>	G <sub>1</sub> M <sub>1</sub>	G <sub>1</sub> M <sub>2</sub>
GA <sub>3</sub> Twice spray (G <sub>2</sub> )	$G_2M_0$	G <sub>2</sub> M <sub>1</sub>	G <sub>2</sub> M <sub>2</sub>

## 3.4.8. Application of the treatments

GA<sub>3</sub> solution as well as the micronutrients were applied as foliar application with a hand sprayer as in the evening. Spraying of a similar amount of tap water will be served as control treatment.

#### 3.4.9. Intercultural operations

#### Weeding:

Weeding was performed in all pots as and when required to keep plant free from weeds.

#### Watering:

Frequency of watering depended upon soil moisture status by observing visually. However, avoided water logging as it is detrimental to plants.

#### Disease and pest management:

Diseases and pests is a major limiting factor to strawberry production. Experimental strawberry plants were treated with Malathion 250 EC and Cupravit 50 WP to prevent unwanted disease problems @0.5 ml/L and 2 g/L. On the other hand, leaf feeder is one of the important pests during growing stage. Leaf feeder was controlled by Pyrithrum @ 1.5 ml/L. Those fungicides and pesticide were sprayed two times, first at vegetative growing stage and next to early flowering stage to manage pests and diseases.

#### Fruit management:

In order to protect the fruits from being birds, the pots were covered with net throughout the time of strawberry ripening. Straw mulch was provided for prevention of fruits from touching the soil.

## Harvesting of fruits:

Harvesting of fruits was done after fruits reached at maturity stage. Mature fruits were harvested when fruits turned to red in color with waxy layer on surface of fruits. Fruits were harvested from first week of February 2015 to last week of March 2015

## 3.4.10. Parameters

Data were collected from each pot. Data were collected under the following heading:

- Plant height
- Number of leaves per plant
- ➢ Leaf area
- Chlorophyll percentage
- Days to first flowering
- > Days to first fruit setting
- Days to first fruit harvesting
- Number of flower bud/plant
- > Number of flower/plant
- ➢ Number of fruit /plant
- ➢ Fruit length
- ➢ Fruit diameter
- Single fruit weight
- ➢ Brix (%)
- Total Fruit weight per plant

## 3.5. Data collection

## 3.5.1. Measurement of plant height

Plant height of each plant was measured in cm by using meter scale and mean was calculated three times at 30, 40 and 50DAT. (Plate 1b)

## 3.5.2. Number of leaves

Number of leaves per plant were recorded by counting all the leaves from each plant and mean was calculated three times at 30, 40 and 50DAT.

## 3.5.3. Leaf area measurement

Leaf area was measured by destructive method using CL-202 Leaf Area Meter (USA) (Plate 2c).Mature leaf (from 4th node) were measured once at 50 days after transplanting and expressed in  $cm^2$ . Five mature leaves from each plant were measured and then average it after that mean was calculated. (Plate 1c)

## 3.5.4. Chlorophyll percentage

Chlorophyll percentage was taken by non-destructive method using 'Konica Minolta SPAD meter'. Five mature leaves from each plant were measured and then average it after that mean was calculated. (Plate 1d)

## 3.5.5. Days to flowering, fruit setting and harvesting

Days to flowering, fruiting and harvesting were counted by visual observation from the date of strawberry plantlets transplanting.

## 3.5.6. Measurement of fruit weight

Fruit weight was measured by Electronic Precision Balance in gram (Plate 1e). Total fruit weight of each treatment was obtained by addition of weight of the total fruit number and average fruit weight was obtained from division of the total fruit weight by total number of fruit.

## 3.5.7. Measurement of fruit length and Diameter

Fruit length and diameter were measured using Digital Caliper-515 (DC-515) in millimeter (mm). Mean was calculated each treatment (Plate 1f)

#### **Measurement of Brix percentage**

Brix percentages were measured by Portable Refractometer (ERMA, Tokyo, Japan) (Plate 1g; 1h). Every single fruit was blend and juice was collected to measure brix percentage. Mean was calculated for each treatment. Brix percentage of fruits was measured at room temperature.

## **3.5.9. Statistical analysis**

Collected data were statistically analyzed using MSTAT-C computer package programmed. Mean for every treatments were calculated and analysis of variance for each one of characters was performed by F–test (Variance Ratio). Difference between treatments was assessed by Least Significant Difference (LSD) test at 5% level of significance (Gomez and Gomez, 1984).

3.5.10. Design and Layout of the Research Work

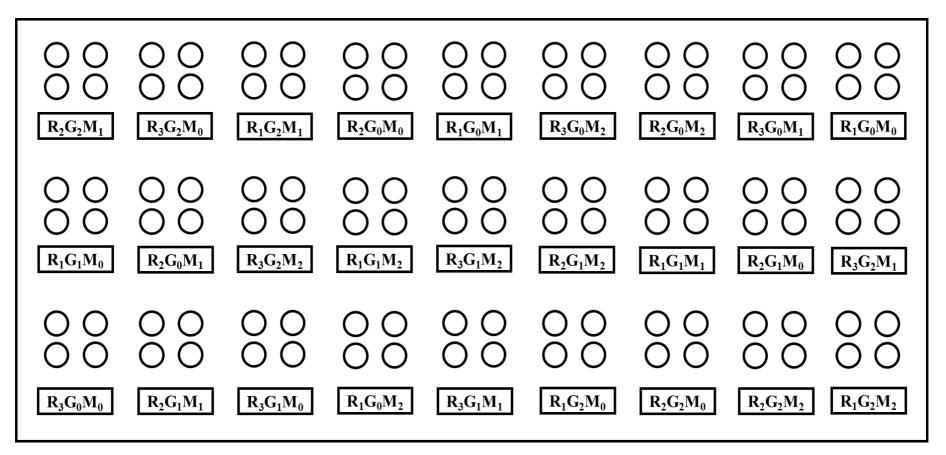


Fig 1: Showing the sketch of layout of the experiment




Plate1: a. Measurement of chemical substances to prepare spray solution; b. Measurement of Plant height using Meter scale c. Measurement of Leaf area using CL-202 Leaf Area Meter (USA); d. Measurement of chlorophyll percentage using SPADe. Measurement of Fruit weight using Electronic Precision Balance; f. Fruit length & diameter measurement using DigitalCaliper -515 (DC- 515); g. Taking fruit mash for measuring brix; h. Measurement of percentage of brix using Portable Refractometer (ERMA, Tokyo, Japan).

## CHAPTER IV RESULTS AND DISCUSSION

The research work was accomplished to observe the effects of  $GA_3$  and Micronutrient in yield and growth of strawberry. Strawberry showed differences in terms of different growth and yield related characters.

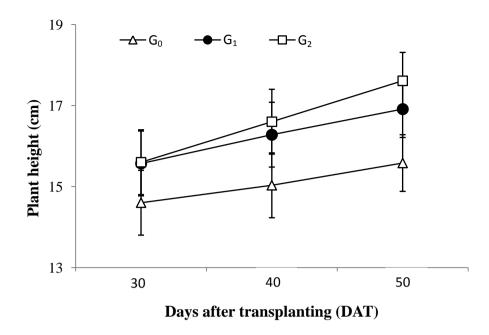
#### 4.1 Plant Height

Significant variation was found among the GA<sub>3</sub> treatments in terms of plant height (Appendix-II). At all observations plant height of strawberry in treatments of G<sub>2</sub> (17.6 cm) showed the highest plant. Present study showed us plant height of strawberry due to foliar application of GA<sub>3</sub> application twice at 15 DAT and 30 DAT was highes tand lowest plant height was seen in the plants treated with no GA<sub>3</sub> (Fig: 2).GA<sub>3</sub> enhances cell division, increases plasticity of cell wall (Huttly and Phillips, 1995) and facilitates cell enlargement, and finally elongation of cell, tissue and internodes (Shah, 2004). GA<sub>3</sub> also facilities the uptake of essential nutrients to perform these activities. May that's why plant become taller. (Taiz and Zeiger, 1998; khan *et al*, 1998). Davis and Nunez (2000) and Ayyub *et al.*, (2013) found the same result.

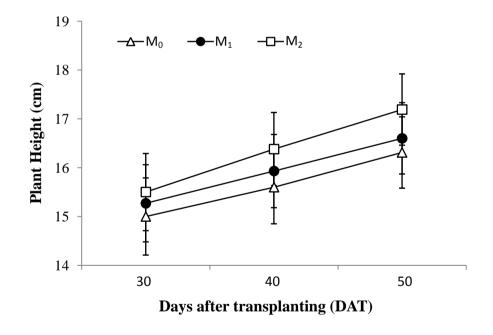
Significant variation was also found among the Micronutrient treatments in terms of plant height(Appendix-II). Plant height of strawberry in treatments of  $M_0$ ,  $M_1$  and  $M_2$  at 30 DAT showed no significant variation, whereas  $M_2$  (16.4cm, 17.2cm) showed tallest plant at 40 DAT and 50 DAT and  $M_0$ (15.6cm, 16.3cm) showed the lowest plant height at 40 DAT and 50 DAT (Fig: 3). Present study showed us plant height of strawberry due to foliar application of manganese showed the tallest plant and strawberry plant treated with neither iron nor manganese was shortest. Manganese as an essential element plays a very important role on plant growth. Activating enzymes and co-enzymes manganese facilitates biochemical reactions within the plants, which may

enhance better growth. Teixeira *et al.*, (2004) and Jabeen and Ahmed (2011) showed the same result.

Combination effect of  $GA_3$  and micronutrients also showed significant difference in terms of plant height (Appendix-II). Where statistically significant difference was found among the treatment combinations at 30, 40, and 50 DAT. Finally the tallest plant was observed under  $G_2M_2$  (18.2cm) treatment and shortest was found in  $G_0M_0$  (15.3cm) treatment finally (Fig: 4).



**Figure 2.** Performance of GA<sub>3</sub> on plant height at different days after transplanting



# **Figure 3**. Performance of micronutrients on plant height at different days after transplanting

 $G_0$ -Control;  $G_1$ - $GA_3$  single application at 15 DAT;  $G_2$ -  $GA_3$  double application at 15 DAT and 30 DAT;  $M_0$ -Control,  $M_1$ -Foliar application of Iron,  $M_2$ - Foliar application of Manganese. Vertical bars represent the LSD<sub>0.05</sub> value.

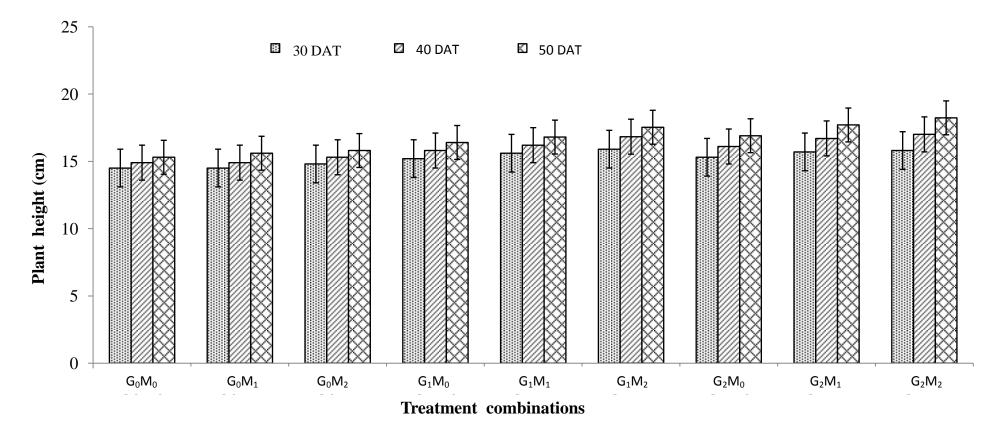


Figure 4. Performance of Treatments combinations on Plant height at different days after transplanting

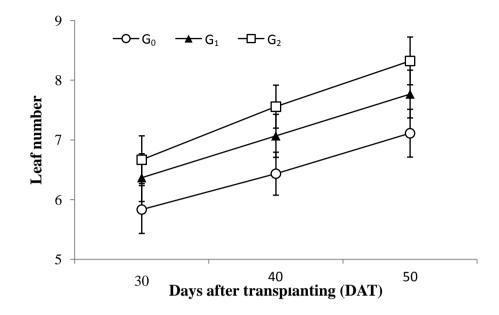
 $G_0$ -Control;  $G_1$ - $GA_3$  single application at 15 DAT;  $G_2$ -  $GA_3$  double application at 15 DAT and 30 DAT;  $M_0$ -Control,  $M_1$ -Foliar application of Iron,  $M_2$ - Foliar application of Manganese, Vertical bars represent the LSD<sub>0.05</sub> value.

#### 4.2 Leaf number

Significant variation was found among the treatments of  $GA_3$  in case of leaf number. (Appendix III). Leaf number showed statistically significant inequality among  $G_1$ ,  $G_2$  and  $G_3$  at 30, 40 and 50 DAT (Figure 5). The maximum number of leaves was obtained from  $G_2$ treatments(8.3) and minimum from  $G_0$  (7.1) at 50DAT of strawberry plantlets (Table 1). This might be due to the rapid increment and expansion of plant cells for proper plant growth by the increased concentrations of  $GA_3$  (Rashid, 2010). Same findings were also found by Rashid (2010); Lolaei *et al.*, (2013) and Ayyub *et al.*, (2013).

Leaf number was significantly affected by Micronutrient treatments (Appendix III). Leaf number of strawberry exposed statistically significant inequality among control, Iron (150 ppm), and Manganese (150 ppm)at 30, 40 and 50 DAT of strawberry plantlets (Figure 6). The maximum number of leaf was observed in manganese ( $M_2$ ; 8.1) treated plants while minimum from control ( $M_0$ ; 7.5) at 50 DAT (Table 2). Study referred that manganese treatment produce maximum number of leaves. Manganese is an essential plant micronutrient. Foliar application increases uptake of this nutrient which including chloroplast formation, photosynthesis, nitrogen metabolism and synthesis of some enzymes. Jabeen and Ahmed (2011); Asadollahi and Mozaffari (2012) found the same findings.

Combined effect of different  $GA_3$  treatments and different Micronutrient treatments in terms of leaf number also exposed significant variation (Appendix III). Leaf number of strawberry treated with  $GA_3$  showed statistically significant inequality among Micronutrient treatments at 30, 40 and 50 DAT (Figure 6). The maximum number of Leaf was observed under the  $G_2M_2$  (8.7) treatment whereas the minimum from  $G_0M_0$  (6.6) treatment (Fig 7).



**Figure 5.** Performance of GA<sub>3</sub> on leaf number at differentdaysafter transplanting

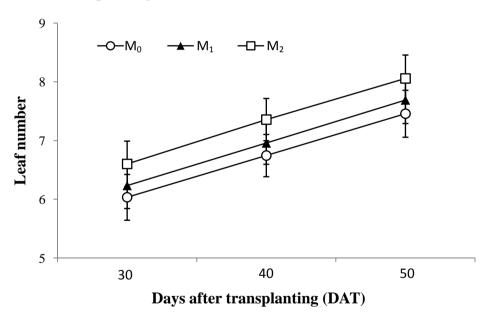
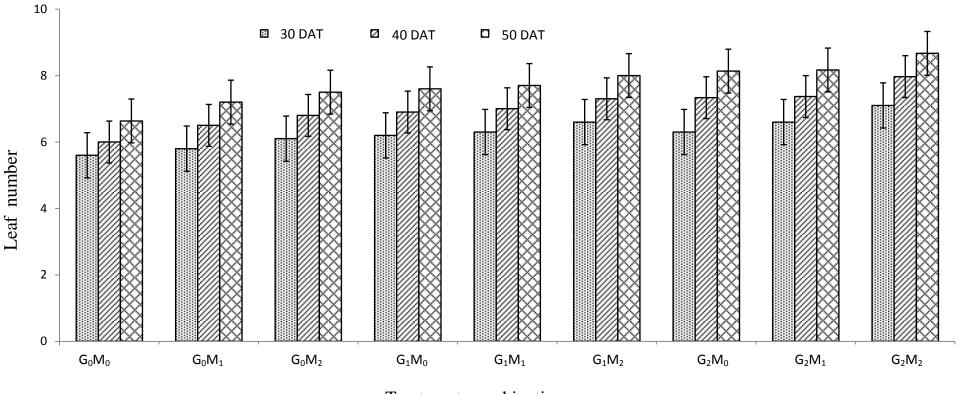


Figure 6. Performance of micronutrients on leaf number at different

days after transplanting

 $G_0$ -Control;  $G_1$ - $GA_3$  single application at 15 DAT;  $G_2$ -  $GA_3$  double application at 15 DAT and 30 DAT;  $M_0$ -Control,  $M_1$ -Foliar application of Iron,  $M_2$ - Foliar application of Manganese, Vertical bars represent the LSD<sub>0.05</sub> value.



Treatment combinations

Figure 7. Performance of Treatments combination on leaf number at different days after transplanting

 $G_0$ -Control;  $G_1$ -GA<sub>3</sub> single application at 15 DAT;  $G_2$ - GA<sub>3</sub> double application at 15 DAT and 30 DAT;  $M_0$ -Control,  $M_1$ -Foliar application of Iron,  $M_2$ - Foliar application of Manganese, Vertical bars represent the LSD<sub>0.05</sub> value.

## 4.3 Leaf Area (cm<sup>2</sup>)

Strawberry plants treated with different GA<sub>3</sub> concentration showed statistically significant difference in case of leaf area (Appendix V). Maximum leaf area was found from  $G_2$  (83.5cm<sup>2</sup>) treatment and the minimum was  $G_0$  (54.9cm<sup>2</sup>) (Table 1). It means that plant sprayed with GA<sub>3</sub> twice produce bigger leaf. The increase in the size of leaf area in trees which sprayed with GA<sub>3</sub> may due to the enhancing effect of GA<sub>3</sub> on division of leaves cell, leaves elongation, and finally increasing growth. GA<sub>3</sub> also enhance the osmosis process also increase the extensibility of cell wall thus the cell become expanded and may this is also the reason why leaf become bigger if GA<sub>3</sub> is sprayed. As GA<sub>3</sub> enhances the photosynthesis processby activating the photosynthetic enzymes, which needs more light consumption which may needs an increased leaf surface area. Findings of AL-Rawi (1999); Paroussi *et al.*, (2002) and Abass *et al.*, (2011) are similar to these results.

Leaf area significantly differed within the micronutrients(AppendixV). Largest leaf surface was found with the plants in  $M_2$  (72.9cm<sup>2</sup>). And the smallest leaf was found in  $M_0$  (64.1cm<sup>2</sup>) (Table: 2). Study referred that Leaf area increased due to application of manganese. Strawberry needs slightly acidic condition for its proper growth and development. Manganese provides the better growth condition for strawberry which leads to better nutrient uptake and finally bigger leaf. The same result was found by Hasani *et al.*, (2012) and Eiada and Al-Hadethi(2013).

The combinations of GA<sub>3</sub> and Micronutrients also showed statistically significant variation in case of leaf area(Appendix V). Combination  $G_2M_2$  (88.5cm<sup>2</sup>) showed highest leaf area and  $G_0M_0$  (51.3cm<sup>2</sup>) showed lowest leaf area which is statistically similar to  $G_0M_1$  (Table: 3). GA<sub>3</sub> promotes growth by increasing photosynthesis which may need bigger leaf surface. In other hand manganese provide proper environment for nutrient uptake which boost the uptake of nutrient may help in developing the leaf bigger.

#### 4.4 Chlorophyll percentage

Chlorophyll percentage significantly differed among the plants treated with different doses of GA<sub>3</sub>(Appendix V). Where highest chlorophyll percentage was found in case of G<sub>2</sub> (53.2) and lowest was found in case of G<sub>0</sub> (43.9) (Table: 1). From this research we see foliar application of GA<sub>3</sub> twice showed highest chlorophyll percentage. GA<sub>3</sub> boosts the process of photosynthesis which needs more light absorption thus higher chlorophyll content.GA<sub>3</sub> acts to accumulate nutrition elements from plant parts to positions which GA<sub>3</sub>accumulated. Some of these nutrition elements became parts of new chlorophyll molecule (Abass*et al.*, 2011). The same result was also shown by Turkyilmaz (2012); AL- Rawi (1999) and Abass *et al.*, (2011).

Strawberry plants treated with different Micronutrient treatments also showed significant variation (Appendix V). Strawberry plants treated with  $M_2$  (46.8) treatment had highest chlorophyll percentage while plants treated with control (49.7) had the lowest (Table: 2). The study expressed that plants treated with manganese showed higher chlorophyll percentage. Although Mn is not a constituent of chlorophyll, it helps in its formation. The function of Mn at the cellular level of plant is to bind firmly to lamellae of chloroplast, possibly to the outer surface of thylakoid membranes, affecting the chloroplast structure and photosynthesis (Lidon and Teixeira, 2000). A deficiency of Mn causes chlorosis between the veins of leaves. Manganese actively involved in the process of chlorophyll formation and is necessary for building chloroplasts (Lidon*et al.*, 2004). Shashi and roy (2011); Eiada*et al.*, (2013); Kahramanova *et al.*, (2014); Soltangheisi*et al.*, (2014) also found the same result.

The combination of  $GA_3$  and micronutrients also showed significant variation in strawberry plants in case of chlorophyll percentage (Appendix V). Combination  $G_2M_2$  (55.5) and  $G_2M_1$  was statistically similar of which  $G_2M_2$  showed the highest amount chlorophyll present in strawberry leaf, while combination  $G_0M_0$  (43.1) showed the lowest amount of chlorophyll present in leaf (Table: 3). From the above study we found that twice spray of  $GA_3$  in combination with manganese increased the amount of chlorophyll present in leaf.  $GA_3$  supplies the required nutrition for chlorophyll formation while manganese activates the enzymes which accelerate the process.

#### 4.5 Days to flower initiation

Significant variation was received among the plants treated with GA<sub>3</sub> in respect of days to first flowering from days after transplantation of strawberry plantlets (Appendix IV). Longest period was required for flowering in G<sub>2</sub> treatment (42.3ays) while shortest period in G<sub>1</sub> treatment (35.1days) (Table 4). The result showed that G<sub>1</sub> treatment had early flowering whereas G<sub>2</sub>treatment had late flowering. Early flower initiation leads to an early fruiting, which may reduce the total time needed for crop production, ultimately leads to a higher cropping intensity. According to Phengphachanh *et al.*, (2012) GA<sub>3</sub> seemed to decrease ABA concentration and to boot t-ZR (trans-Zeatin Riboside) up in leaf that might be related to flower buds initiation and early flowering. Four treatments of GA<sub>3</sub> in strawberry was studied by Uddin*et al.*, (2012) reported that the minimum days for flower bud initiation (70.0) at 75ppm, while maximum day (95.6) in control. Paroussi*et al.*, (2002); Jamal Uddin *et al.*, (2012); Hossan (2010) and Naeem, (2004) also found that GA<sub>3</sub> application induces early flowering.

Days to first flowering were significantly affected by micronutrients (Appendix IV). Early flowering was recorded in manganese ( $M_2$  36.6 days) treated plants and delayed in control ( $M_0$ : 40.5days) (Table 5). Strawberry plants produced early flowering due to application of manganese. Eleyan *et al.*, (2014) showed that plant responses early if sprayed with manganese.

Combination effect of  $GA_3$  and micronutrients affects on days taken to first flowering also varied significantly to from each other (Appendix IV).  $G_1M_2$ (32.3days) treatment required minimum period for flower bud initiation whereas  $G_2M_0$  (44.6 days) took the maximum period for flower bud initiation (Table: 6). From this above study we can conclude that  $GA_3$  single spray in combination with manganese works best.

#### 4.6 Days to fruit setting

Significant variation was received for days to first fruit setting with different treatments of GA<sub>3</sub> (Appendix IV). Longest period was required for fruiting in G<sub>2</sub> (50.3days) treatment whereas, shortest period from G<sub>1</sub> (43.1 days) treatment (Table 4). The result indicated that fruiting of plants treated with GA<sub>3</sub> single spray was early whereas fruiting of plants treated with GA<sub>3</sub> double spray was late. Early fruiting is required to increase cropping intensity. GA<sub>3</sub> causes early flowering which may lead to an early fruit setting. Paroussi *et al.*, (2002) and Hossan (2010) found the result similar to this finding.

Days to fruit setting were significantly affected by micronutrient treatments (Appendix: IV). Early fruiting was recorded in manganese ( $M_2$ :44.6days) treated plant and delayed in control ( $M_0$ : 48.5days) (Table 5). Manganese plays a very important role in several activities during generative stage. That is why higher demand for manganese during the generative growth (flowering and seed set) (Reuter et al., 1988). Due to the availability of proper nutrition influenced by manganese, growth of reproductive parts of flower is very good (Marschner, 1995). This may enhance a better and early fruit setting. Eleyan *et al.*, (2014) also found that manganese significantly reduced the period need for fruiting.

 $GA_3$  and micronutrient combinations significantly affected on days taken to first fruit setting (Appendix IV).  $G_1M_2$  treatment was exhibited as superior combination (40.3 days required) for days to fruiting whereas  $G_2M_0$  (52.6 days) performed as inferior combination showed in Table 6. So we find  $GA_3$  single spray in combination with manganese gives the early fruit setting.

#### 4.7 Days to first fruit harvesting

Early flower bud initiation, flowering, fruiting and harvesting is very important for better strawberry production with better quality in Bangladesh. As it grows well under temperate climate, low temperature is required for quality production. Production and quality decrease dramatically with the increase of temperature. In Bangladesh, from month of February temperature increases rapidly and strawberry plants face a major problem on fruit development and ripening. Early flower bud initiation, flowering, fruiting and harvesting can overcome this problem. Significant variation was found on days to first fruit harvesting with GA<sub>3</sub> (Appendix IV). Longest period was required for harvesting in G<sub>2</sub> Treatment (71.8 days) whereas shortest period from  $G_1$  Treatment (64.6 days) (Table 4). The result showed that single spray of GA<sub>3</sub> had the early harvesting of strawberry plants whereas double spray of GA<sub>3</sub> had the late harvesting. Early fruit harvesting is essential to minimize the cropping period that will increase cropping intensity. Hossanet al., (2013) reported that maximum 129.3 days required for fruit maturity of strawberry plant. Paroussi et al., (2002); Hossan (2010) and Roy and Nasiruddin (2011) reported the result justifies the present findings.

Days to harvesting were significantly affected by micronutrient treatments (Appendix: IV). Early harvesting was performed by the plants treated with manganese which is  $M_2$  (66.1days) and delayed in control ( $M_0$ ; 70.0 days). Early flowering causes early fruiting and finally minimize the days required for harvesting (Table 5). Eleyan *et al.*, (2014) found earlier harvesting due to application of manganese.

 $GA_3$  treatments in combination with micronutrient treatments affected significantly on days taken to harvest fruit (Appendix IV). In this case,  $G_1M_2$ imparted the best result by taking earlier harvesting period (61.8 days) whereas $G_2M_0$  took the longest period to harvest (74.1days of harvesting period)(Table: 6).

43

Treatments <sup>x</sup>	Leaf area (cm <sup>2</sup> )	Chlorophyll (%)	Days to flower initiation	Days to fruit setting	Days to harvesting
G <sub>0</sub>	54.9 c	43.9 c	38.8 b	46.8 b	68.3 b
G <sub>1</sub>	66.5 b	47.7 b	35.1 c	43.1 c	64.6 c
G <sub>2</sub>	83.5 a	53.2 a	42.3 a	50.3 a	71.8 a
CV (%)	3.7	4.1	7.8	6.4	4.4
LSD (0.05)	2.5	2	3	3	3

Table 1. Effect of GA<sub>3</sub> on strawberry plants related to quality attributes<sup>Y</sup>

<sup>X</sup>  $G_0$ -Control,  $G_1$ -  $GA_3$  once spray at 15 DAT,  $G_2$ -  $GA_3$  twice spray at 15 DAT and 30 DAT, <sup>Y</sup> In a column means having similar letter(s) are statistically identical and those having dissimilar letter(s) differ significantly as per 0.05 level of probability

Treatments <sup>x</sup>	Leaf area (cm <sup>2</sup> )	Chlorophyll (%)	Days to flower initiation	Days to fruit setting	Days to harvesting
$\mathbf{M}_{0}$	64.1 c	46.8 b	40.5 a	48.5 a	70 a
$\mathbf{M_1}$	67.9 b	48.2 ab	39 ab	47 ab	68.5 ab
$\mathbf{M}_{2}$	72.9 a	49.7 a	36.6 b	44.6 b	66.1 b
CV (%)	3.7	4.1	7.8	6.4	4.4
LSD (0.05)	2.5	2	3	3	3

Table 2. Effect of micronutriuents on strawberry plants related to quality attributes<sup>Y</sup>

 $^{X}$  M<sub>0</sub>-Control, M<sub>1</sub>-Foliar application of Iron, M<sub>2</sub>- Foliar application of Manganese  $^{Y}$  In a column means having similar letter(s) are statistically identical and those having dissimilar letter(s) differ significantly as per 0.05 level of probability

Treatments <sup>x</sup>	Leaf area (cn	n) Chlorophyll (	(%) Days to initia		Days to sett		Days to h	arvesting
$G_0M_0$	51.3 h	43.1 f	39.8	abc	47.8	abc	69.3	abc
$G_0M_1$	55.1 gh	44.1 ef	39.5	abc	47.5	abc	69	abc
$G_0M_2$	58.3 fg	44.5 ef	37	bcd	45	bcd	66.5	bcd
$G_1M_0$	62.5 ef	46.3 def	37.2	bcd	45.2	bcd	66.7	bcd
$G_1M_1$	65 e	47.5 de	35.7	cd	43.7	cd	65.2	cd
$G_1M_2$	72 d	49.2 cd	32.3	d	40.3	d	61.8	d
$G_2M_0$	78.5 c	51 bc	44.6	а	52.6	a	74.1	a
$G_2M_1$	83.5 b	53.1 ab	41.7	ab	49.7	abc	71.2	ab
$G_2M_2$	88.5 a	55.5 a	40.5	abc	48.5	abc	70	abc
CV (%)	3.7	4.1	7.8		6.4		4.4	
LSD(0.05)	4.3	3.4	5.1		5.1		5.1	

 Table 3. Effect of treatments combinations on strawberry plants related to quality attributes<sup>Y</sup>

<sup>X</sup>  $G_0$ -Control,  $G_1$ -  $GA_3$  single application at 15 DAT,  $G_2$ -  $GA_3$  double application at 15 DAT and 30 DAT,  $M_0$ -Control,  $M_1$ -Foliar application of Iron,  $M_2$ -Foliar application of Manganese

<sup>Y</sup> In a column means having similar letter(s) are statistically identical and those having dissimilar letter(s) differ significantly as per 0.05 level of probability

#### 4.8 Number of flower bud per plant

Significant variation was received among the plants treated with GA<sub>3</sub> in respect of number of flower bud per plant (Appendix V). Highest flower bud initiation was found in G<sub>1</sub> treatment (27.4) while G<sub>0</sub> (22.2) showed the minimum number (Table 5). GA<sub>3</sub> induced highest amount of flower bud initiation. GA<sub>3</sub> boosts the plant growth which may lead to proper development of the plant for flowering. GA<sub>3</sub> had stimulatory effect on floral stem length and number of flower (Awan *et al.*, 1999) which may increase the number of flower bud. These findings are supported by Paroussi *et al.*, (2002); Jamal Uddin *et al.*, (2012) and Asadi *et al.*, (2013).

Number of flower bud was significantly affected by micronutrients (Appendix V). There was significant variation among micronutrient treated strawberry plants. Highest flower bud initiation was recorded in manganese ( $M_2$ : 27.3) treated plants and delayed in  $M_0$  (22.5) which is control (Table 5). Initiation of higher amount of flower may lead to a higher flowering and followed by higher fruiting. Yadegari (2013) also found the same result.

Combination of  $GA_3$  and micronutrients affect significantly on number of flower bud (Appendix: V).  $G_1M_2$  (30.1) treatment showed highest flower bud initiation whereas  $G_0M_0$  (20.5) showed the minimum (Table: 6). From this study we see  $GA_3$  once spray at 15 DAT in combination with manganese showed highest number of flower bud.

#### 4.9 Number of flower per plant

Significant variation was found among the treatments of  $GA_3$  in case of number of flower. (Appendix V). Number of flower showed statistically significant difference among  $G_0$ ,  $G_1$  and  $G_2$  (table 4). Maximum number of flower was obtained from  $G_1$  (24.0) treatment whereas  $G_0$  (20.3) showed no minimum no of flower (Table 5). This might be due to the positive stimuli of  $GA_3$  for flowering. $GA_3$  provides the necessary nutrition and food materials needed for the buds to be transformed into a flower and also restrict the bud from drying (Monselise, 1979). Lee *et al.*, (1999) reported that  $GA_3$  increased and number of flower per plant. Which was also supported by Paroussi *et al*, (2002); Jamal Uddin *et al.*, (2012) and Kazemi (2014).

No of flower was significantly affected by micronutrient treatments (Appendix V). Leaf number of strawberry exposed statistically significant inequality among control, Iron, and Manganese (table 5). Maximum number of flower was observed in manganese (24.0) treated plants while minimum from control (20.5) (Table 2). Study referred that manganese treatment produce maximum number of flower. Manganese deficiency causes low pollen fertility (Sharma *et al.*, 1991). Foliar application of Mn is used to correct Mn deficiency at reproductive growth (Bergmann, 1992) may lead to higher number of flower. Yadegari (2013) also found the same result.

Combined effect of different GA<sub>3</sub> treatments and different micronutrients in terms of number of flower also exposed significant variation (Appendix: V). Number of flower of strawberry treated with GA<sub>3</sub> showed statistically significant inequality among micronutrients (table 6). Maximum number of flower was observed under the  $G_1M_2$  (26.6) treatment whereas minimum from  $G_0M_0$  (19.1) treatment. From the above discussion we can say GA<sub>3</sub> single spray in combination with manganese produces highest number of flowers among the treatments.

#### 4.10 Number of fruit per plant

No of fruit per plant in strawberry significantly differed among the GA<sub>3</sub> treatments (Appendix: V). Maximum number of fruit was found in G<sub>1</sub> (21.5) treatment. G<sub>0</sub> (18.4) produced minimum number of fruit (Table: 4).So from this study we see that GA<sub>3</sub> single spray induced the highest amount of fruit, where the control produced lowest amount of fruit. Monselise, 1979 reported that GA<sub>3</sub> retarded the abscission of reproductive structures and increased the percentage of organs reaching the fruitlet stage. Sharma and Singh (2009); Rasheed (2010) and Kazemi (2014) showed that spraying of GA<sub>3</sub> increases the number of fruit.

Micronutrient treatments also showed significant variation in case of no of fruit per plant (Appendix: V). Maximum no of fruit per plant was observed in treatment  $M_2(21.6)$ , and minimum in  $M_0$  (18.4) (Table: 5). From the above study we see that no of fruit per plant was increased by the application of manganese. Manganese plays a very important role in fruit setting by increasing viability of pollen. If manganese is deficient fruit setting reduces and causes shortage of carbohydrates supply for fruit and seed development (Sharma *et al.*, 1991). El-Seginy *et al.*, (2003); Hassan *et al.*, (2010) and Eiada *et al.*, (2013) also found the similar result.

Significant variation was found among the treatment combinations of  $GA_3$  and micronutrients in case of no of fruit per plant (Appendix: V).  $G_1M_2$  (23.7) gave the maximum no of fruit per plant and  $G_0M_0$  (17.3) showed the minimum (Table: 6). From this study we see  $GA_3$  single spray in combination with manganese increased the no fruit per plant.

#### 4.11 Degree of brix (%)

Degree of brix was significantly affected by  $GA_3$  treatments (Appendix V). Sweetness of strawberry exposed statistically significant inequality among treatments. The maximum brix percentage was observed in  $G_1$  (5.5) treated plants while minimum from control (3.4) (Table: 7). Study referred that  $GA_3$ single spray produces sweetest fruit.  $GA_3$  influences the process of movement of produce food as sugars. It enhances the accumulation of sugar within the fruit. May this is why  $GA_3$  treated plants produce sweet fruit. Singh and Singh (1979); Kazemi (2014) showed the same result.

There was significant variation among the different micronutrient treated plants in case of degree of brix (Appendix V). The maximum degree of brix was observed from plant treated with  $M_2$  (5.5) and the minimum degree of brix was found from  $M_0$  (4.0) (Table: 8). The cause for increasing the percentage of total soluble solids when spraying these elements, it may be due to the role of these elements in increasing activities of the vegetative growth, then absorb nutrients (Al-Rawi *et al.*, 2012). Also due to its role in the efficiency of the process of photosynthesis, thereby increasing manufactured materials in the leaves and moving to the fruit increases the components and their properties (Al-Rawi *et al.*, 2012). The same result was also studied by Al-Hawezi (2008); Hassan *et al.*, (2010) and Hasani *et al.*, (2012).

Significant variation was also found among the combinations of  $GA_3$  and micronutrients in case of brix percentage (Appendix V). Degree of brix was maximum in  $G_1M_2$  (6.8) and minimum in  $G_0M_0$  (3.0) (Table: 9). From this study we see  $GA_3$  single spray in combination with manganese increased the degree of brix.

Treatments <sup>x</sup>	No. of flower bud/plant	No. of flower/plant	No. of fruit/plant	Degree of brix (%)
G <sub>0</sub>	22.2 c	20.3 c	18.4 c	3.4 c
$G_1$	27.4 a	24.0 a	21.5 a	5.5 a
$\mathbf{G}_{2}$	24.9 b	21.9 b	19.7 b	5.1 b
CV (%)	5.3	5.4	6.7	6.4
LSD (0.05)	1.1	1.0	0.9	0.3

Table 4. Effect of GA<sub>3</sub> on strawberry plants related to quality attributes<sup>Y</sup>

<sup>x</sup> G<sub>0</sub>-Control, G<sub>1</sub>- GA<sub>3</sub> single application at 15 DAT, G<sub>2</sub>- GA<sub>3</sub> double application at 15 DAT and 30 DAT,

<sup>Y</sup> In a column means having similar letter(s) are statistically identical and those having dissimilar letter(s) differ significantly as per 0.05 level of probability

Treatments <sup>x</sup>	No. of flower bud/plant	No. of flower/plant	No. of fruit/plant	Degree of brix (%)
$\overline{\mathbf{M}_0}$	22.5 c	20.5 c	18.4 c	4.0 c
$\mathbf{M_1}$	24.7 b	21.9 b	19.7 b	4.6 b
$\mathbf{M}_2$	27.3 a	24.0 a	21.6 a	5.5 a
CV (%)	5.3	5.4	6.7	6.4
LSD <sub>(0.05)</sub>	1.1	1.0	0.9	0.3

Table 5. Effect of micronutrients on strawberry plants related to quality attributes<sup>Y</sup>

<sup>X</sup>M<sub>0</sub>-Control, M<sub>1</sub>-Foliar application of Iron, M<sub>2</sub>- Foliar application of Manganese

<sup>Y</sup> In a column means having similar letter(s) are statistically identical and those having dissimilar letter(s) differ significantly as per 0.05 level of probability

Treatments <sup>x</sup>	No. of flower bud	No. of flower	No. of fruit	Degree of brix (%)
G <sub>0</sub> M <sub>0</sub>	20.5 f	19.1 d	17.3 d	3.0 f
$G_0M_1$	22.1 ef	20.2 cd	18.4 cd	3.5 ef
$G_0M_2$	24.1 cd	21.7 c	19.4 c	3.8 ef
$G_1M_0$	24.5 c	21.7 c	19.5 c	4.5 d
$G_1M_1$	27.6 b	23.7 b	21.4 b	5.3 bc
$G_1M_2$	30.1 a	26.6 a	23.7 а	6.8 a
$G_2M_0$	22.6 de	20.3 cd	18.5 cd	4.5 d
$G_2M_1$	24.5 c	21.7 c	19.2 c	5.0 cd
$G_2M_2$	27.6 b	23.8 b	21.3 b	5.8 b
CV (%)	5.3	5.4	6.7	6.4
LSD <sub>(0.05)</sub>	1.9	1.7	5.1	0.5

Table 6. Effect of treatments combination on strawberry plants related to quality attributes<sup>Y</sup>

<sup>X</sup> G<sub>0</sub>-Control, G<sub>1</sub>- GA<sub>3</sub> single application at 15 DAT, G<sub>2</sub>- GA<sub>3</sub> double application at 15 DAT and 30 DAT, M<sub>0</sub>-Control, M<sub>1</sub>-Foliar application of Iron,  $M_2$ - Foliar application of Manganese <sup>Y</sup> In a column means having similar letter(s) are statistically identical and those having dissimilar letter(s) differ significantly as per 0.05 level of

probability

#### 4.12 Fruit length (cm)

Significant variation was found among the GA<sub>3</sub> treatments in case of fruit length of strawberry (Appendix V). The maximum fruit length was found in G<sub>1</sub> (43.7 mm) which is GA<sub>3</sub> single spray. The minimum fruit length is given by G<sub>0</sub>(24.5 mm) (Table 7).According to Morgan, (2006) the final size and shape of the berry dependent on the number of achene's formed, which is determined by pollination and fertilization at the time of blooming. GA<sub>3</sub> induces production of healthy reproductive organs and increase the viability of pollen which helps to a proper fertilization. Also GA<sub>3</sub> can increase the leaf area of strawberry. Maximum leaf area enables to enhance CHO concentration in crown and roots at the time of fruiting, these increased CHO concentration was helped to produce larger fruit. May this is why fruit from the plant sprayed with GA<sub>3</sub> produced biggest fruit. Rasheed (2010) also found that GA<sub>3</sub> induced bigger fruit in strawberry.

Length of strawberry fruit from the plants treated with different micronutrients varied significantly (Appendix V). Fruits from the plant treated with  $M_2$  (37.6 mm) treatment had the maximum fruit length and fruits from  $M_0$  (29.7 mm) treatment had minimum fruit length (Table: 8). From this result we see manganese application increased the fruit length of strawberry. Manganese may cause higher pollen fertility and sufficient carbohydrates supply for fruit and seed development (Sharma *et al.*, 1991). Analogous outcome was traced in case of peach (El-Sheikh *et al.*, 2007); pear (Naiema, 2008); and in peach (Ali *et al.*, 2014) also found that Manganese increased the size of fruit.

Strawberry fruit length also significantly varied among the different treatments combinations of GA<sub>3</sub> and micronutrients (Appendix V). Maximum fruit length was found from  $G_1M_2$  (50.4 mm) and the minimum from  $G_0M_0$  (22.4 mm) and  $G_0M_1$  (23.8 mm) (Table: 9). So we see GA<sub>3</sub> single spray in combination with manganese enhances bigger fruit.

#### 4.13 Fruit diameter

Fruit diameter was significantly affected by  $GA_3$  treatments (Appendix V). Fruit diameter of strawberry exposed statistically significant inequality among treatments. The maximum fruit diameter was observed in G<sub>1</sub> (33.0 mm) treated plants while the minimum from control (G<sub>0</sub>:18.6 mm) (Table: 7). Study referred that GA<sub>3</sub> single spray produces maximum fruit diameter. GA<sub>3</sub> induces better vegetative growth so that plant can uptake more nutrient and produce more food which in reproductive stage helps to produce better quality and bigger sized fruit (Takei *et al.*, 2002). Asghar *et al.*, (1997) and Khunte *et al.*, (2014) noticed that GA<sub>3</sub> increases the fruit size.

There was significant variation among the different micronutrient treated plants in case of fruit diameter (Appendix V). The maximum fruit diameter was observed from  $M_2$  (28.4 mm) which is manganese and the minimum fruit diameter was found from  $M_0$  (22.4 mm) which is control (Table: 8). Manganese has important role on activating several enzymes which involve to oxidation reactions, carboxylation, carbohydrates metabolism, phosphorus reactions and citric acid cycle (Millaleo *et al.*, 2010) Sufficient amount of manganese may leads to a better plant growth which may result to produce bigger sized fruits. Manganese causes bigger sized fruit was confirmed by El-Sheikh *et al.*, (2007); Hasani *et al.*, (2012) and Ali *et al.*, (2014).

Significant variation was also found among the combinations of  $GA_3$  and micronutrients in case of fruit diameter (Appendix: V). Fruit diameter was maximum in  $G_1M_2$  (38.1 mm) and minimum in  $G_0M_0$  (16.9 mm) and  $G_0M_1$  (18.0 mm) (Table: 9). From this study we see  $GA_3$  single spray in combination with manganese increased the fruit diameter.

#### **4.14 Single fruit weight (g)**

Significant variation was received for Single fruit weight with different treatments of GA<sub>3</sub> (Appendix V).The heaviest fruit was foundinG<sub>1</sub>(15.6 g) treatment whereas lightest fruit from G<sub>0</sub> (13.5 g) treatment (Table 7). The result indicated that weight of Single fruit is highest in the plants treated with GA<sub>3</sub> single spray whereas weight of Single fruit is lowest in plants treated with none. GA<sub>3</sub> activates the enzymes and facilitates the photosynthetic environment thus increases photosynthesis (lolaei *et al.*, 2013). When photosynthesis is increased more food is produced. GA<sub>3</sub> also helps in relocation of food materials from source to sink. GA<sub>3</sub> also increase nutrient use efficiency by activating the proper enzyme function which supply the nutrients needed for the increasing fruit weight. Jamal Uddin *et al.*, (2012); Lolaei *et al.*, (2013) and Kazemi (2014) showed that due to application of GA<sub>3</sub> fruit weight increased over control.

Strawberry plants treated with different micronutrients showed statistically significant difference in case of Single fruit weight (Appendix V). The maximum fruit weight area was found from  $M_2(15.7g)$  treatment and the minimum was  $M_0$  (13.5g) (Table: 8). Manganese activates the enzymes induce more photosynthesis and food accumulation and thus enhance growth rate of cells (Cramer and Nowak, 1992). This may cause in this may increase in the weight of fruit. Rasheed (2010) and Eiada *et al.*, (2013) also found the same result.

The combinations of  $GA_3$  and micronutrients also showed statistically significant variation in case of Single fruit weight (Appendix V). Combination  $G_1M_2$  (16.7 g) showed highest weight of single fruit and  $G_0M_0$  (11.9 g) showed lowest weight of single fruit (Table: 9). From this study we find that  $GA_3$  single spray in combination with manganese increases the single fruit weight of strawberry.

#### 4.15 Total fruit weight

Total fruit weight per plant was significantly affected by GA<sub>3</sub> treatments. (Appendix V). Plants treated with  $G_1(337.3 \text{ g/plant})$  treatment gave highest total fruit weigh tand plants treated with  $G_0(248.7 \text{ g/plant})$  gave lowest total fruit weight (Table: 7).GA<sub>3</sub> promotes cell division and a number of plant development mechanisms and encourages numerous desirable effects such as uniform growth and flowering, reduced time to flowering and increased flower number and size (Srivastava and Srivastava, 2007) Also GA<sub>3</sub> produces bigger size leaves which enhances the rate of photosynthesis this may lead to a higher amount of total fruit weight per plant. Kazemi (2014); Roy and Nasiruddin (2011); Asadi *et al.*, (2013) and Jamal Uddin *et a.l*, (2012) also observed that application of GA<sub>3</sub> increases fruit yield.

Significant variation was also found among the micronutrienttreated plants in case of total fruit weight(Appendix V).  $M_2(338.2 \text{ g/plant})$  gave the best result and  $M_0(249.6 \text{ g/plant})$  gave the lowest result in case of total fruit weight(Table: 8).Manganese plays an important role in chlorophyll production (Mousavi *et al.*, 2011).The enzymes activated by manganese also regulate food to be store from source to sink. Manganese has important role on activates several enzymes which involve in different biochemical reactions which are very important for production (Mukhopadhyay and Sharma, 1991; Jackson et al., 1978).All this matters may helped in the increasing of total fruit weight. The same result was also observed by Yousefi and Zandi (2012) and Hasani *et al.*, (2012).

Treatment combinations of  $GA_3$  and micronutrients also showed significant variation in case of total fruit weight per plant of strawberry plants (Appendix V).  $G_1M_2$  (396.2 g/plant) showed the maximum result and  $G_0M_0$  (206.3 g/plant) showed the minimum (Table: 9). From this study we see that  $GA_3$  single spray in combination with manganese increases the total fruit weight per plant.

Treatments <sup>x</sup>	Fruit length (cm)	Fruit diameter (cm)	Single fruit weight (g)	Total fruit weight (g/plant)
G <sub>0</sub>	24.5 c	18.6 c	13.5 c	248.7 с
G <sub>1</sub>	43.7 a	33.0 a	15.6 a	337.3 a
G <sub>2</sub>	31.6 b	23.9 b	14.8 b	292.3 b
<b>CV (%)</b>	4.3	4.3	4.8	7.3
LSD (0.05)	1.4	1.1	0.7	11.6

Table 7. Effect of GA<sub>3</sub>on strawberry plants related to quality attributes<sup>Y</sup>

<sup>x</sup> G<sub>0</sub>-Control, G<sub>1</sub>- GA<sub>3</sub> single application at 15 DAT, G<sub>2</sub>- GA<sub>3</sub> double application at 15 DAT and 30 DAT

<sup>Y</sup> In a column means having similar letter(s) are statistically identical and those having dissimilar letter(s) differ significantly as per 0.05 level of probability

Treatments <sup>x</sup>	Fruit length (cm)	Fruit diameter (cm)	Single fruit weight (g)	Total fruit weight (g/plant)
$\mathbf{M}_{0}$	29.7 с	22.4 c	13.5 c	249.6 c
$\mathbf{M}_{1}$	32.6 b	24.6 b	14.7 b	290.5 b
$\mathbf{M}_2$	37.6 a	28.4 a	15.7 a	338.2 a
CV (%)	4.3	4.3	4.8	7.3
LSD <sub>(0.05)</sub>	1.4	1.1	0.7	11.6

Table 8. Effect of micronutrients on strawberry plants related to quality attributes<sup>Y</sup>

<sup>X</sup> M<sub>0</sub>-Control, M<sub>1</sub>-Foliar application of Iron, M<sub>2</sub>- Foliar application of Manganese

<sup>Y</sup> In a column means having similar letter(s) are statistically identical and those having dissimilar letter(s) differ significantly as per 0.05 level of probability

Treatments <sup>x</sup>	Fruit length (cm)	Fruit diameter (cm)	Single fruit weight (g)	Total fruit weight (g/plant)
$G_0M_0$	22.4 f	16.9 f	11.9 d	206.3 f
$G_0M_1$	23.8 f	18.0 f	13.9 c	256.2 e
$G_0M_2$	27.4 е	20.7 e	14.6 bc	283.7 c
$G_1M_0$	37.2 c	28.2 c	14.3 c	279.3 cd
$G_1M_1$	43.4 b	32.8 b	15.7 ab	336.4 b
$G_1M_2$	50.4 a	38.1 a	16.7 a	396.2 a
$G_2M_0$	29.4 de	22.2 de	14.2 c	263.1 de
$G_2M_1$	30.5 d	23.1 d	14.5 bc	278.8 cd
$G_2M_2$	35.0 c	26.5 c	15.7 ab	334.8 b
CV (%)	4.3	4.3	4.8	7.3
LSD <sub>(0.05)</sub>	2.5	1.9	1.2	20.1

Table 9. Effect of treatments combinations on strawberry plants related to quality attributes<sup>Y</sup>

<sup>X</sup>  $G_0$ -Control,  $G_1$ -  $GA_3$  single application at 15 DAT,  $G_2$ -  $GA_3$  double application at 15 DAT and 30 DAT,  $M_0$ -Control,  $M_1$ -Foliar application of Iron,  $M_2$ - Foliar application of Manganese

<sup>Y</sup> In a column means having similar letter(s) are statistically identical and those having dissimilar letter(s) differ significantly as per 0.05 level of probability



 $G_0M_0$ 



 $G_0M_1$ 



 $G_0M_2$ 



 $G_1M_0$ 



 $G_1M_1$ 



 $G_1M_2$ 



 $G_2M_0$ 

**Plate 2**: Showing the Influence of GA<sub>3</sub> and micronutrients on size and shape of strawberry fruit

## **CHAPTER V**

## SUMMARY AND CONCLUSION

#### 5.1 Summary

Strawberry is a sweet, fleshy and extremely delicious and nutritious berry. In climate like Bangladesh strawberry is well adapted but production is low. Strawberry needs cooler temperature for better yield and quality. In Bangladesh as winter is very short. That's why strawberry plant do not get the appropriate duration for better production. Higher temperature denatures the pollen grain and reduces fruit setting. Higher temperature also induces deformed fruit.

 $GA_3$  can accelerate the vegetative and reproductive growth by reducing the temperature effect. Manganese and iron are two very important micronutrients which also promote growth and development. By using  $GA_3$  and micronutrients strawberry growth and yield may be stimulated.

In order to observe the effects of  $GA_3$  and micronutrients on strawberry, a research was conducted to inspect the growth and yield of strawberry at Horticultural farm, Sher-e-Bangla Agricultural University, Dhaka during period from June 2014 to March 2014. Two factorial experiment included Application of  $GA_3$  viz.  $G_0$ (Control)  $G_1$  (Once spray at 15 DAT),  $G_2$  (Twice spray at 15 DAT and 30 DAT) and Micronutrients viz.  $M_0$  (Control),  $M_1$  (Iron),  $M_2$  (Manganese) was outlined in Complete Randomized Design (CRD) with three replications.

Collected data were statistically analyzed for the evaluation of treatments for the detection of the best treatment of  $GA_3$ , micronutrient and the best amalgamation. Summery of the results and conclusion have been described in this chapter.

Looking upon the Plant height of strawberry in treatments in case of  $GA_3$  of Once spray (17.6 cm) showed the tallest plant, whereas  $G_0$  (15.6 cm) showed the shortest plant. On the other hand, observing the micronutrient treated plants, at mature stage manganese (17.2cm) showed highest plant height and control (16.3cm) showed the lowest plant height. In case of combined effects  $G_2M_2$ produced the tallest plant and  $G_0M_0$  produced the shortest plant.

In case of Leaf number  $GA_3$  spraying twice produced the highest number of leaves (8.3) and control produced the lowest number of leaves (7.1), on the other hand among the micronutrients, manganese (M<sub>2</sub>) produced the highest (8.1) and control (M<sub>0</sub>) produced the lowest (7.5) number of leaves. In case of combined effects  $G_2M_2$  (8.7) provided Maximum number of leaves and  $G_0M_0$  (6.6) provided the minimum.

Monitoring leaf area among GA<sub>3</sub> treatments maximum leaf area (83.5 cm<sup>2</sup>) was found in G<sub>2</sub> (Ga<sub>3</sub> spraying once) whereas minimum (54.9 cm<sup>2</sup>) from G<sub>0</sub> (Control) at mature stage. In case of micronutrients, manganese provided maximum leaf area (72.9) whereas minimum from control (64.1 cm<sup>2</sup>) at mature stage. In amalgamation, G<sub>2</sub>M<sub>2</sub> provided maximum leaf area (88.5 cm<sup>2</sup>) while minimum from G<sub>0</sub>M<sub>0</sub> (51.3 cm<sup>2</sup>) at mature stage.

In case of chlorophyll percentage of strawberry leaves  $G_2$  (GA<sub>3</sub> double spray) showed the maximum chlorophyll percentage (53.2) whereas  $G_0$  showed the Minimum (43.9). Regarding the effects of micronutrients, manganese showed the maximum (49.7) chlorophyll and control (M<sub>0</sub>) showed the minimum (46.8). In case of combined effects  $G_2M_2$  (55.5) provided Maximum chlorophyll percentage and  $G_0M_0$  (43.1) provided the minimum.

In case of  $GA_3$  treatments  $GA_3$  once spray ( $G_1$ ) had taken shortest period for first flower initiation (35.1 days), fruit set (43.1 days) and fruit harvesting (64.6 days) whereas  $GA_3$  twice spray ( $G_2$ ) had taken longest period for first flower initiation

(42.3 days), fruit set (50.3 days) and fruit harvesting (71.8 days). Regarding on micronutrients, manganese treated strawberry plants had taken less time for first flower initiation (36.6 days), fruit set (44.6 days) and fruit harvesting (66.1 days) whereas longest period from control for first flower initiation (40.5 days), fruit set (48.5 days) and fruit harvesting (70 days). In amalgamation,  $G_1M_2$  was taken earliest period for first flower initiation (32.3 days), fruit set (40.3 days) and fruit harvesting (61.8 days) whilst  $G_2M_0$  had taken delayed periodfor first flower initiation (44.6 days), fruit set (52.6.0 days) and fruit harvesting (74.1 days).

Considering the application of GA<sub>3</sub> single spray produced maximum number of flower bud (27.4/plant), flowers (24/plant) and fruits (21.5/plant) while minimum number of flower bud (22.2/plant), flowers (20.3/plant) and fruit (18.4/plant) were produced by G<sub>0</sub> (control). Monitoring micronutrients, manganese provided highest number of flower bud (27.3/plant) flowers (24/plant) and fruits (21.6/plant) even as minimum flower bud (22.5/plant) flowers (20.5/plant) and fruits (18.4/plant) from control. Conversely, best combination was  $G_1M_2$  (as it produced 30.1 flower bud, 26.6 flowers/plant and 23.7 fruits/plant) and worst combination was  $G_0M_0$  (as it generated 20.5 flower bud/plant 19.1 flowers/plant and 17.3 fruits/plant).

Among the GA<sub>3</sub> treatments, G<sub>1</sub> (Once spray) had the maximum brix (5.5%) and minimum in G<sub>0</sub> (Control) (3.4%). Regarding micronutrients, maximum brix was in manganese (M<sub>0</sub>) (5.5%) and minimum in control (4.0%). Conversely, in combination of GA<sub>3</sub> single spray with manganese, maximum brix was put forwarded by G<sub>1</sub>M<sub>2</sub> (6.8%) while minimum from G<sub>0</sub>M<sub>0</sub> (3.0%).

Regarding GA<sub>3</sub> treatments, G<sub>1</sub> (GA<sub>3</sub> once spray) provided the biggest fruit (Length: 43.7 cm and diameter: 33 cm) fruit whereas G<sub>0</sub> (control) provided smallest fruit (Length: 24.5cm and diameter: 18.6cm). Concerning micronutrients, manganese (M<sub>2</sub>) put forwarded biggest fruit (Length: 37.6cm and diameter: 28.4 cm) fruit whereas M<sub>0</sub> (control) provided smallest fruit (Length: 29.7cm and

-80-

diameter: 22.4cm). In amalgamation of  $GA_3$  with micronutrients  $G_1M_2$  produced biggest (Length: 50.4cm and diameter: 38.1cm) fruit and  $G_0M_0$  brought into being smallest fruit (Length: 22.4cm and diameter: 16.9cm).

Among the GA<sub>3</sub> treatments premier fruit weight (15.6 g of a single fruit) and total fruit weight (337.3 g/plant) were achieved from G<sub>1</sub> (GA<sub>3</sub> once spray) as lesser amount of fruit weight (13.5 g of a single fruit) and total fruit weight (248.7 g/plant) were got from G<sub>0</sub> (Control). Among the micronutrients Manganese stood for highest fruit weight (15.7 g of a single fruit) and total fruit weight (338.2 g/plant) conversely control represented for least fruit weight (13.5 g of a single fruit) and total fruit weight (249.6 g/plant). In case of combination, G<sub>1</sub>M<sub>2</sub> corresponded to top most results in terms of fruit weight (16.7 g of a single fruit) and total fruit weight (396.2 g/plant) whereas lowest results were acquired from G<sub>0</sub>M<sub>0</sub> (11.9 g of a single fruit and total fruit weight 206.3 g/plant).

### 5.2 Conclusion

Regard as the above results it can be concluded that  $G_2$  (GA<sub>3</sub> twice spray at 15 and 30 DAT) performed best in case of vegetative characteristics like plant height, leaf number, leaf area and chlorophyll percentage. On the other hand  $G_1$  (GA<sub>3</sub> once spray) stood for early bud initiation, flowering, fruiting and harvesting also utmost number of flowers and fruits, fruit length, fruit diameter and percentage of brix, weight of fruit, total fruit weight per plant. It can be concluded that though  $G_2$  performed best in case of vegetative characteristics meanwhile  $G_1$  improved the reproductive characters. So  $G_1$  stands for the best treatments to earn better yield. On the other hand, manganese performs as excellent among the micronutrients used in terms of all parameters. Besides the combination,  $GA_3$  Once spray at 15 DAT with manganese performed as the best combination.

#### 5.3 Suggestions

Further research in the subsequent areas may be suggested:

- Scope to improve seedling production (through tissue culture) and management
- Solve short low temperature period and rapid high temperature during
   fruit ripening

#### REFERENCES

- Aarabi, A., Barzegar, M. and Azizi, M. H. (2008). Effect of cultivar and cold storage of pomegranate (*Punica granatum* L.) juices on organic acid composition. *Asian Food J.***15**(1): 45-55.
- Abbas, E. D. (2011). Effect of GA3 on Growth and Some Physiological Characterizes in Carrot Plant (*Daucus carota* L.). J. For Pure & Appl. Sci.,24(3): 22-24.
- Abbas, G., Khan, M. Q., Khan, M. J., Hussain, F. and Hussain, I. (2009). Effect of iron on the growth and yield contributing parameters of wheat (*Triticum aestivum* L.). J. Anim. & P. Sci., 19(3): 135-139.
- Abdallah, A. M and Hanaa M. F. Y. (2013). Effect of foliar application of some micronutrients and growth regulators on some Egyptian cotton cultivars. J. of App. Sci. Res., 9(6): 3497-3507.
- Abdel-Mouty, M. M. and El-Greadly, N. H. M. (2008). The productivity of two okra cultivars as affected by gibberellic acid, Organic N, Rock Phosphate and Feldspar Application. J. Appl. Sci. Res., 4(6):627-636.
- Abolfazl, L., Nourbakhsh, T., Bemana, R., Ali Kazem, P. and Sakineh, A. (2013).
  Effect of gibberellin on vegetative and sexual growth and fruit quality of strawberry (*Fragaria* × *ananassa*duch. cv. selva and qeenelisa), *Intl. J.*Agric. Crop Sci.5(14): 1508-1513.
- Aboutalebi, A. and Hassanzadeh H., (2013). Effects of iron and zinc on sweet lime (*Citrus limetta* fruit quantity and quality in calcareous soils, Intl. j. farm &alli.sci.,**2**(18): 675-677.
- Abo-Zaid, A. N. (2000). Plant hormones and application agricultural. Arabic home for putolishing . Cairo.

- Al Rawi, A. Z. D. (1999). Effect of the treatment with NAA and GA3 on fruit abscission and quality of fig cv. Asowd Diala(*Ficus carica* L.). Ph. D. Thesis. Dep. *Hort. Agric.* Colle. Univ. of Baghdad.
- Al- Hmadawi, A. M. S., Al Numani, R. M. H., AL Shemmeryi, W. H. M., (2011). Effect of pruning and spraying with N, CA and GA3 on some characters of fruits and percentage of cracking of fig cv. asowd diala .Researches of the First International Conference, pp. 54-62
- Alhawezi, S. M. 2008. Effect of shoots shortening and foliar sprays of manganese sulphate on growth and yield of five grapevine cultivars (*Vitis vinifera* L.).Ph. D. Thesis, Fac. Agric. Mosul Univ. Iraq.
- Ali, A., Perveen, S., Shah, S. N. M., Zhang, Z., Wahid, F., Shah, V., Bibi, S. and Majid, A. (2014). Effect of foliar application of micronutrients on fruit quality of peach, *American J. of P. Sci.*,**5**: 1258-1264.
- Ali, R., Salem, A., Saravanan, S. and Prasad, V. M. (2002). Effect of gibberellic acid tspraying on yield and flowers of gerbera (*Gerbera jamesonii*) c.vdennis, 5 (3): 376-377.
- Al-Rawi, W., Jassim, N. A., Al-Hadethi M. E. and M.J. Al-Kasab, M.J. (2012). Effect of Foliar Application with manganese, zinc and calcium in leaf mineral content of Salemy pomegranate trees. Egyptian Journal of Applied Sciences, 27(10): 583-594.
- Alvarez-Fernandez, A., Abadia, J. and Abadia. A. (2006 a). Iron deficiency, fruit yield and quality. In: Barton LL, Abadia J (eds) Iron nutrition in plants and Rizospheric microorganisms. *Springer*, Dordrecht, The Netherlands, pp. 85–101.
- Alvarez-Fernandez, A., Paniagua, P., Abadia, J. andAbadia. A. (2003 b). Effects of Fe deficiency chlorosis on yield and fruit quality in peach (*Prunus persicaL. Batsch*). J Agric Food Chem., **51**(19): 5738–5744.

- Asadi, Z., Jafarpour, M., Golparvar, A. R. and Mohammadkhani, A. (2013). Effect of GA<sub>3</sub> application on fruit yield, flowering and vegetative characteristics on early yield of strawberry cv. Gaviota, *Intl. J. Agri. Crop Sci.*,**5** (15): 1716-1718.
- Asadollahi, Z. and Mozaffari, V. (2013). Effects of salinity and manganese on growth and chemical composition of pistachio (*Pista ciavera* L.) seedlings in perlite medium. *J. Sci. & Technol.* **3**(2): 34-36.
- Asghar, S., Hussain, S. A. and Ali, N. (1997). Effect of exogenous Growth Regulators on growth, flowering and yield of okra (*Abelmoschus esculentus* L). *Sarhad J. Agric.*, 13(5):449-453.
- Ayyub, C. M., Manan, A. M., Pervez, A., Ashraf, M. I., Afzal, M., Ahmed, S., Jahangir, M. M., Anwar, N. and Shaheen, M. R. (2013). Foliar feeding with Gibberellic acid (GA3): A strategy for enhanced growth and yield of Okra (*Abelmoschus esculentus* L. Moench.). *Afr. J. Agric. Res.*, 8(25): 3299-3302.
- Azuma. T., Ueno, S., Uchid, N and Yasuda, T. (1997). Gibberellin induced elongation and osmoregulation in internodes of floating rice. *Physiol. plantarum*, **99**: 517-522.
- Bedour, H., Abou-Leila, M. S. and Abdel-Hady, N. F. (1994). Effect of foliar application of GA<sub>3</sub> and Zn on *Ocimum basillicum* L. grown in different soil type. *Egypt. J. Physiol. Sci.*, **18**: 365-380.
- Bergmann, W., (1992). Nutritional disorders of plants; Development, visual and analytical diagnosis, Gustav Fischer Verlag. Jena, Stutgart, New York, pp.247-266.
- Borowski, E. and Michalek. S. (2011). The effect of foliar fertilization of French bean with iron salts and urea on some physiological processes in plants

relative to iron uptake and translocation in leaves. *Acta Sci. Pol.*,**10**(2): 183-193.

- Brennan, R. F. (1996). Effectiveness of different sources of manganese foliar sprays in alleviating manganese deficiency of *Lupinus angustifolious* L. grown on manganese deficient soils in Western Australia. J. Plant Nut., 19: 293–304.
- Broschat, T. K. (1991). Effect of manganese source on manganese uptake by pygmy date palms. *Hort. Sci.*, 26(11): 1389-1391.
- Chaturvedi, O. P., Singh, A. K., Tripathi, V. K. and Dixit, A. K. (2005). Effect of zinc and iron on growth, yield and quality of strawberry cv. chandler, *Acta Hort*.696: 237-240.
- Cramer, G. R. and Nowak. R. S. 1992. Supplemental manganese improves the relative growth, net assimilation and photosynthetic rates of salt stressed barley. *Physiol. Plant*84: 600-605.
- Davarpanah, S. M., Akbari, M. A., Askari, M., Babalar, M. and Naddaf, E. (2013). Effect of iron foliar application (Fe-EDDHA) on quantitative and qualitative characteristics of pomegranate CV. "Malas –e-Saveh", World Sci. J.,4: 179-187.
- Davis, R. M. and Nunez, (2000). Influence of gibberellic acid on carrot growth and severity of alternaria leaf blight. University of California. *Plant Disease*. 84: 555-558.
- Diedrick, K., 2010. Manganese fertility in soybean production. Agron. Sci., **20**(14).
- Dordas C. (2009). Foliar application of Manganese increases seed yield and improves seed quality of cotton grown on calcareous soils. *J. Plant Nut.*,**32**: 160-176.

- Ducic, T., Polle, A. (2007). Manganese toxicity in two varieties of Douglas fir (*Pseudots ugamenziesii* var. viridis and glauca) seedlings as affected by phosphorus supply. *Funct. Plant Biol.* 34: 31-40.
- Eiada, A. O. and Al-Hadethi, M. E. A. (2013). Effect of foliar application with manganese and zinc on pomegranate growth, yield and fruit quality, J. *Hort. Sci. &Ornamen. Plants.* 5 (1): 41-45.
- Eid, R. A. and Abou-leila, B. H. (2006). Response of croton plants to gibberellic acid, benzyl adenine and ascorbic acid application. World J. Agric. Sci.,2: 174–176.
- Eleyan, S. E. D., Abodahab, A. A., Abdallah, A. M. and Rabeh, H. A. (2014). Effect of foliar application of manganese and iron on growth characters, yield and fiber properties of some Egyptian cotton cultivars (*Gossypium barbadense* L.), *Intl. J. Agric. Crop Sci.*7(13): 1283-1292.
- El-Naggar, A., El-Naggar, H.A.A.M. and Ismaiel, N. M. (2009). Effect of phosphorus application and gibberellic acid on the growth and flower quality of (*Dianthus caryophyllus* L.). American-Eurasian J. Agric. Environ. Sci., 6: 400-410.
- El-Sabagh, A. S. and Mostafa, E. A., (2003). Effect of gibberellic acid (GA<sub>3</sub>) treatments on vegetative growth, flowering density and fruiting of anna apple cultivar. Alex. J. Agric. Res. 48 (2):75-86.
- El-Seginy, A. M., Malaka, S. M., Abd El-Messeih, W. M. and Eliwa, G.I. (2003).
  Effect of foliar spray of some micro nutrients and gibberellin on leaf mineral content fruit set yield and fruit quality of anna apple trees, *Alex. J. Agric. Res.*48 (3): 137-143.
- El-Sheikh, M. H., Khafagy, S. A. A. andZaied, N. S. 2007. Effect of foliar spray of some micronutrients on leaf mineral concentration, fruit set, yield and

fruit quality of Florida Prince and Desert Red peach trees. *Res. J. Agric. Bio. Sci.*, **3**(4): 309-315.

- Eraki, M. A. (1994). The effect of gibberellic application and chelated iron nutrition on the growth and flowering of Queen Elizabeth rose plants. *The first Conf. Ornam. Hort.*, 2: 436-444.
- Fathonah, D and Sugiyarto. (2009). Effect of IAA and GA3 toward the growing and saponin content of purwaceng (*Pimpinell aalpina*). Nusantara Bios., 1: 17-22.
- Fernandez, V., Victor, R., Del, A., Javier, B., and Anunciacion, A. B. (2006). Foliar iron fertilization of peach (*Prunuspersica* L. Batsch) Effects of iron compounds, surfactants and other adjuvants. *Plant Soil.*,289:239–252.
- Gomez, K. A. and Gomez, A. A. (1984). Statistical procedures for agricultural research. 2<sup>nd</sup>edn. John Wiley and Sons. New York: 680.
- Graham, R. D. and Hannam, N. C. Uren, Dordrecht, The Netherlands: Kluwer Academic Publishers.pp.205–224.
- Gul, H., Khattak, A. M. and Amin, N. (2006). Accelerating the growth of (*Araucaria heterophylla*) seedlings through different gibberellic acid concentrations and nitrogen levels. J. Agric. Biol. Sci., 1: 25-29.
- Gyana, R. R. and Sunita S. Role of iron in plant growth and metabolism, Reviews in Agricultural Science, **3**: 1-24.
- Hasani, M., Zamani, Z. Savaghebi, G. and Fatahi, R. (2012). Effects of zinc and manganese as foliar spray on pomegranate yield, fruit quality and leaf minerals, J. Soil Sci. P. Nutri., 12 (3), 471-480.
- Hassan, H. S. A., Sarrwy, S. M. A. and Mostafa, E. A. M. (2010). Effect of foliar spraying with liquid organic fertilizer, some micronutrients, and

gibberellins on leaf mineral content, fruit set, yield, and fruit quality of "Hollywood" plum trees, *Agric. Biol. J. N. Am.*, **1**(4): 638-643.

- Hassanpouraghdam, M. B., Hajisamadi, A. S. and Khalighi, B. A. (2011).
  Gibberellic acid foliar application influences growth, volatile oil and some physiological characteristics of lavender (*Lavandula officinalis* chaix.), Romanian Biotechnological Letters, 16: 6322-6327.
- Hossan, M. J., (2010). Response of strawberry germplasm to gibberellic acid concentrations, MS Thesis, Dept. of Horticulture, Sher-e-Bangla Agricultural University, Dhaka.
- Hossan, M. J., Islam, M. S., Ahsan, M. K., Mehraj, H. and Jamal Uddin, A. F. M. (2013). Growth and yield performance of strawberry germplasm at Sher-e-Bangla Agricultural University. Journal of Experimental Biosciences, 4(1):89-92
- Huttly, A. K. and Phillips, A. L., (1995). Gibberellin regulated plant genes. Physiol. Plant., **95**: 310-317.
- Incesu, M., Yeşiloğlu, T., Çimen, B. and Yilmaz, B. (2015). Influences of different iron levels on plant growth and photosynthesis of W. Murcott mandarin grafted on two rootstocks under high pH conditions, *Turk. J. Agric. For.*,**39**: 838-844.
- Jabeen, N. and Ahmad, R. (2011). Effect of foliar-applied boron and manganese on growth and biochemical activities in sunflower under saline conditions, *Pak. J. Bot.*,43(2): 1271-1282.
- Jackson, C., Dench, J., Moore A. L., Halliwell B., Foyer C. H. and Hall, D. O., (1978). Subcellular location and identification of superoxidedismutase in the leaves of higher plants. European Jo. Bioc.,91: 339- 344.

- Jamal Uddin, A. F. M., Hossan, M. J., Islam, M. S., Ahsan, M. K. and Mehraj, H. (2012). Strawberry growth and yield responses to gibberellic acid concentrations, *J. Expt. Biosci.***3**(2):51-56.
- Kahramanova, S. H., Guliyeva, I., Suleymanov, E. A., and Azizov I. V. (2014).
  Influence of newly synthesized manganese complexes with amino acids on morph physiological characteristics of wheat germ. *American Int. J. Contem. Res.*,4(12): 58-60.
- Kazemi, M. (2014). Effect of gibberellic acid and potassium nitrate spray on vegetative growth and reproductive characteristics of tomato, J. Biol. Environ. Sci., 8(22): 1-9.
- Khan, N. A. and Samiullah, (2003). Comparative effect of modes of gibberellic acid application on photosynthetic rate, biomass distribution and productivity of rape seed mustard, *Physiol. Mol. Biol. Plants*, **9**:141-145.
- Khan, N. A., Ansari, H. R. and Samiullah, (1998). Effect of gibberellic acid spray during ontogeny of mustard on growh nutrient uptake and yield characteristics, J. Agron. Crop Sci., 181: 61-63.
- Khunte, S. D., Kumar, A., Kumar, V., Singh, S. Saravanan, S. (2014). Effect of plant growth regulators and organic manure on physicochemical properties of strawberry (*Fragaria x ananassa*Duch.) cv. Chandler, *Int. J. Sci. Res. Edu.*, 2(7): 1424-1435.
- Kochian, L., Hoekenga, O., Piñeros, M. (2004). How do crops plants tolerate acid soils? Mechanisms of aluminum tolerance and phosphorus efficiency. Annu. Rev. Plant Biolog. 55: 459-93.
- Lidon, F.C. and M.G. Teixeira. (2000). Rice tolerance to excess Mn: Implications in the chloroplast lamellae and synthesis of a novel Mn protein. Pant. Physiol. and Biochem, 38(12): 69-978.

- Lolaei A., Teymouri1 N., Bemana1 R., K. pour A. K., Aminian S., (2013). Effect of gibberellin on vegetative and sexual growth and fruit quality of strawberry (Fragaria × Ananassa Duch. cv. Selva and Qeenelisa), Intl. J. Agric. Crop Sci., 5 (14): 1508-1513.
- Luangprasert, N. (1994). Effect of gibberellic acid on growth and fruit production of tioga strawberry grown in winter on highland of phetchaboon. *Nat. Sci.*, 28(1): 22 26.
- Marschner, H. (1995). Mineral nutritional of higher plants 2nd ed. Academic Press, London.
- Mascagni, H. J, and Cox, F. R. (1985). Effective rates of fertilization for correcting manganese deficiency in soybean. Agron. J, **77**: 363–366.
- Millaleo, R., Reyes, D. M., Ivanov, A. G., Mora, M. L. and Iberdi, M. A. (2010). Manganese as essential and toxic element for plants transport, accumulation and resistance mechanisms. *J. Soil Sci. Plant Nut.*, **10**(4): 470-481.
- Miranda-Stalder, S. H. G., Appezzato-Da Gloria, B. and Castro, P. R. C. (1990). Effects of plant growth regulators on morphological features and the yield of strawberry (Fragaria X. Ananassa) 'Sequóia'. An. Esc. Super. Agric. Luiz de Queiroz. 47 (2): 317-334.
- Modaihsh, A. S. (1997). Foliar application of chelated and non-chelated metals for supplying micronutrients to wheat grown on calcareous soil. Exp. Agric., 33: 237–345.
- Monselise, S. P. (1979). The use of growth regulators in citriculture; a review. ScientiaHortic., **11**: 151--162.
- Morales-Payan, J. P. (2005). Growth of aromatic coleus (Coleus amboinicus Lour.) as affected by bio-stimulators. Proceedings of 33rd PGRSA Annual Meeting, pp. 210-212.

Morgan, L. (2005). Hydroponic strawberry production. (NZ) LTD, p-120.

- Morgan, L. (2006). Hydroponic strawberry production. A technical guide to the hydroponic production of strawberries. Suntec (NZ) Ltd., Tokomaru, New Zealand. pp. 43-.69.
- Mousavi, S. R., Galavi, M. and Ahmadvand, G. (2007). Effect of zinc and manganese foliar application on yield, quality and enrichment on potato (*Solanum tuberosum* L.). *Asian J. Plant Sci.*, 6: 1256-1260.
- Mousavi, S. R., Shahsavari, M. and Rezaei, M. (2011). A general overview on manganese (Mn) importance for crops production, *Australian J. of Basic* and App. Sci.,5(9): 1799-1803.
- Mukhopadhyay, M.J. and Sharma A., (1991). Manganese in cell metabolism of higher plants. Botanical Review, 57: 117-149.
- Naeem, M., Bhatti, I., Ahmad, R. H. and Ashraf, M. Y. (2004). Effect of some growth hormones (ga3, iaa and kinetin) on the morphology and early and delayed initiation of bud of lentil (*Lensculinaris medik*), *Pak. J. Bot.*, **36**(4): 801-809.
- Naiema, M. S. (2008). Effect of foliar application of liquid organic fertilizer (Aminofert), some micronutrients and gibberellins on leaf mineral content, fruit set, yield and fruit quality of Le Conte pear trees. *Alex. J. Agric. Res.*, 53(1): 63-71.
- Papadakis, I. E., Protopapadakis, E., Therios, I. N., Tsirakoglou, V. (2005). Foliar treatment of Mn deficient 'Washington Navel' orange trees with two Mn sources. *Sci. Hortic*.106: 70-75.
- Papadakis, I. E., Sotiropoulos, T. E., Therios, I. N. (2007). Mobility of iron and manganese within two citrus genotypes after foliar application of iron sulfate and manganese sulfate. *J. Plant Nutr.***30**: 1385-1396.

- Paroussia, G., Voyiatzisb, D. G., Paroussisc, E. and Drogoudia, P.D. (2002). Growth, flowering and yield responses to ga3 of strawberry grown under different environmental conditions, *Scientia Hort.*, 96:103–113.
- Pena-Olmos, J. E., Casierra-Posada, F. and Olmos-Cubides, M. A. (2014). The effect of high iron doses (Fe<sup>2+)</sup> on the growth of broccoli plants (*Brassica oleracea* var. Italica). *Agron. Colomb.*,**32**(1): 22-28.
- Phengphachanh, B., Naphrom, D., Bundithya, W. and Potapohn, N. (2012). Effects of day length and gibberellic acid (GA<sub>3</sub>) on flowering and endogenous hormone levels in *Rhynchostylisgigantea* (Lindl.). *J. Agril. Sci.*,4(4): 217-222.
- Pingoliya, K. K., Dotaniya, M. L. and Lata, M. (2014). Effect of iron on yield, quality and nutrient uptake of chickpea (*Cicer arietinum L.*), *African J. Agric. Res.*, 9(37): 2841-2845.
- Raquel, C. M. and Rebecca, L. D. (1998). Effect of GA3 and pollination on fruit set and development in Rabbiteye Blueberry. *Hort Sci.*,**33**(4): 632-635.
- Rasheed, H. N. (2010). Effect of gibberellic acid and benzyladenine applications on growth and yield of strawberry plant (*Fragaria ananassa*Duch.) MS Thesis, Dept. of Horticulture, College of agriculture, University of Baghdad.
- Rashid, M. H. A. (2010). Effect of sulphur and  $GA_3$  on the growth and yield of onion, Progress. *Agric*.**21**(1 & 2): 57 63.
- Reuter, D. J., Alston, A. M. and McFarlane, J. D. (1988). Occurrence and correction of manganese deficiency in plants. In: Manganese in Soil sand Plants, eds.

- Rotaruto, V. (2011). The Effect of Phosphorus and Iron on Plant Growth and Nutrient Status of Two Soybean (*Glycine Max. L.*) Cultivars under Suboptimal Water Regime of Soil, *Lucrăristi ințifice*, 54: 11-16.
- Rout G. R. and Sahoo, S., 2015, Role of iron in plant growth and metabolism, Reviews in Agric. Sci., **3**:1-24
- Roy, R. and Nasiruddin, K. M. (2011). Effect of different level of ga3 on growth and yield of cabbage, *J. Environ. Sci. & Nat. Res*, **4**(2): 79-82.
- Sardoei, A. S. and Shahdadneghad, M. (2014). Effects of foliar application of gibberellic acid on chlorophyll and carotenoids of marigold (*Calendula* officinalis L) Int. J. Adv. Biol. Biom. Res., 2(6):1887-1893.
- Shah, S. H., (2004). Morphological response of black cumin (*Nigella sativaL.*) to nitrogen, gibberellic acid and kinetin application, Ph. D. Thesis, Aligarh Muslim University, Aligarh, India.
- Shahid, M. R., Amjad, M., Ziaf, K., Jahangir, M. M., Ahmad, S., Iqbal, Q. and Nawaz, A. (2013). Growth, yield and seed production of okra as influenced by different growth regulators, *Pak. J. Agri. Sci.*, **50**(3): 387-392.
- Sharma R. R. and Singh, R., (2009). Gibberellic acid influences the production of malformed and button berries, and fruit yield and quality in strawberry (Fragaria × AnanassaDuch.). Scientia Hort. **119** (4):430-433.
- Sharma, C. P., Sharma, P. N. and Chatterjee, S. C. (1991). Manganese deficiency in maize affects pollen viability. *Plant and Soil*, **138**: 139-142.
- Shashi, K. A. and Roy, B. K. (2011). Manganese induced changes in growth, chlorophyll content and antioxidants activity in seedlings of broad bean (*Viciafaba* L.), *J. Environ. Biol.***32**: 707-711.

- Shedeed, M. R., Gamassy, K. M., Hashim, M. E and Almulla, A. M. N. (1991). Effect of fulifirtil fertilization and growth regulators on the vegetative growth of croton plants. *Annals Agric. Sci., Ain. Shams Univ., Cairo.*,36: 209-216.
- Sheriff, A. A., Saeed, W. T. and Noumon, T. T. (2000). Effect of foliar application of potassium and zinc on behaviour of Montakhab El-Kanater guava trees. *Bull. Fac. Agri. Univ. Cairo.***50**: 73-84.
- Singh, H. and Singh, R. (1979). Effect of GA3 and manuring on fruit quality of strawberry. *Punjab Hort. J.*,**34**: 207-211.
- Soltangheisi, A., Rahman, Z. A., Ishak, C. F., Musa, H. M. and Zakikhani, H. (2014). Interaction effects of zinc and manganese on growth, uptake response and chlorophyll content of sweet corn (*Zea mays* var. saccharata), *Asian J. Plant Sci.*, **13**(1): 26-33.
- Srivastava, N. K. and Srivastava, A. K. (2007). Influence of gibberellic acid on 14CO<sub>2</sub> metabolism, growth, and production of alkaloids in *Catharanthusroseus*. Photosynthetica45: 156-60.
- Srivastava, V. K. and Sachan, S. C. P. (1971). Effect of IAA and GA on growth and yield in okra. *Indian J. Hort.*, **28**:237-239.
- Supriya, R., Langthasa, K. and Bhattacharya, S. (1993). Effect of foliar application of chelated and non-chelated zinc on growth and yield of Assam lesson (*Citrus limon*. Bruss). *Hort. J.*, 6: 38-39.
- Taiz, L. and Zeiger, E., (1998). Plant Physiology. 2<sup>nd</sup> edition, SinauerAssocites Inc. publishers, Sunderland, Massachusetts, USA.
- Takei, K., Takahashi, T., Yamaya, T., and Sokakibana, H., (2002). Multiple roots communicating nitrogen availability from roots to shoots: Asignal transduction pathway mediated by cytokinin, *J. Exp. Bot.*, **53**: 971-977.

- Tavassoli A., Ghanbari A., and Ahmadian A., (2010). Effect of Zinc and Manganese Nutrition on Fruit Yield and Nutrient Concentrations in Greenhouse Tomato in Hydroponic Culture, Intl. Sci. Technol. Greenhouse Culture, 1 (1):1-7.
- Teixeira, I. R., Borém, A. G., Araújo, A. A., Lúcio, R. and Fontes, F. (2004). Manganese and zinc leaf application on common bean grown on a "Cerrado" *Soil, Sci. Agric.* (Piracicaba, Braz.), **61**(1): 7-81.
- Thalheimer, M. and Paoli, N. (2002). Foliar absorption of Mn and Mg: Effects of product formulation, period of application and mutual interaction of apple. *Acta. Hort.*, 54: 157-164.
- Turkyilmaz, B. (2012). Effects of salicylic and gibberellic acids on wheat (*Triticum aestivum* 1.) under salinity stress, *Bangladesh J. Bot.* 41(1): 29-34.
- UNDP-FAO. (1988). Land resources appraisal of Bangladesh for agricultural development. report to agro-ecological regions of Bangladesh. UNDP-FAO, BGD/81/ 035 Technical Report 2: 570.
- Webb, R. A. and Hallas, D. G. (2015). The effect of iron supply on strawberry, var. royal sovereign, *J. Hort. Sci.*, **41**(2): 179-188.
- Williamson, J. G., Darnell, R. L., Krewer, G., Venerwegen, J. and NeSmith. S. (1995). Gibberellic acid: A management tool for increasing yield of rabbiteye bluberry. J, Small Fruit Viticult. 3:203-218.
- Yadegari, M., (2013). Effect of foliar application of Fe, Zn, Cu and Mn on yield and essential oils of *Borago officinalis, J. App. Sci. Agric.*, 8(5) October: 568-575.

- Yasari, E. (2012). Effects of phosphorous, manganese, and zinc on the morphological features and seed yield of soybean (*Glycine max* L. Merrill cv. Telar), *Intl. J. Agric. Crop Sci.*, 4 (11):703-708.
- Yousefi, M. and Zandi, P. (2012). Effect of foliar application of zinc and manganese on yield of pumpkin (*Cucurbita pepo* L.) under two irrigation patterns, *Electronic J. Pol. Agric. Uni.*4: 2.
- Zain, M., Khan, I., Waseem, R., Qadri, K., Ashraf, U., Hussain, S., Minhas, S. Siddique, A. Jahangir, M. M. and Bashir, M. (2015). Foliar application of micronutrients enhances wheat growth, yield and related attributes, *American J. Plant Sci.*, 6: 864-869.

## **APPENDICES**

Month	*Air tempe	erature (°c)	*Relative Humidity	Total Rainfall	*Sunshine (hr)	
	Maximum	Minimum	(%)	( <b>mm</b> )		
October, 2014	26.5	19.4	81	22	6.9	
November, 2014	25.8	16.0	78	00	6.8	
December, 2014	22.4	13.5	74	00	6.3	
January, 2015	24.5	12.4	68	00	5.7	
February, 2015	27.1	16.7	67	30	6.7	
March, 2015	31.4	19.6	54	11	8.2	

Appendix I. Monthly record of air temperature, relative humidity, rainfall and sunshine hour at experimental site during the period of experiment in field

\* Monthly average

Source: Bangladesh Meteorological Department (Climate & Weather Division) Agargoan, Dhaka - 1212

# Appendix II. Analysis of variance on the plant height of strawberry at different days after transplanting

Source of	Degrees of freedom (df)	Mean Square for plant height					
Variation	Degrees of freedom (ur)	<b>30DAT</b>	37DAT	44DAT			
Factor A	2	2.903*	6.160**	9.603**			
Factor B	2	0.563	1.370*	1.801*			
Interaction (A x B)	4	0.053	0.117	0.368*			
Error	18	0.640	0.588	0.546			
*: Significant at 0.05	level of probability						

\*\*: Significant at 0.01 level of probability

Source of Variation	Degrees of	Mean Square for leaf number					
Source of Variation	freedom (df)	30DAT	37DAT	44DAT			
Factor A	2	1.603*	2.849**	3.308**			
Factor B	2	0.743	0.867*	0.823*			
Interaction (A x B)	4	0.033	0.067	0.078*			
Error	18	0.160	0.138	0.149			
Error *: Significant at 0.05 level		0.160	0.138				

Appendix III. Analysis of variance on the leaf number of strawberry at different days after transplanting

. Significant at 0.05 level of probability

\*\*: Significant at 0.01 level of probability

Appendix IV.	Analysis	of	variances	of	the	data	on	crop	duration	related	attributes	of
strawberry												

Source of variation	Degrees of	Mean square for crop duration						
	freedom (df)	Days to flowering	Days to fruit setting	Days to harvesting				
Factor A	2	116.670**	116.670**	116.670**				
Factor B	2	35.290**	35.290**	35.290**				
Interaction(A×B)	4	2.020*	2.020*	2.020*				
Error	18	9.045	9.036	9.004				

\*: Significant at 0.05 level of probability

\*\*: Significant at 0.01 level of probability

Source of variation	Degrees of				Mean squa	re for growth	for growth and yield of strawberry					
	freedom (df)	Chlorophyll	Leaf area	Number of flower buds/plant	Number of flowers/plant	Number of fruits/plant	Fruit length	Fruit diameter	Brix	Single fruit weight	Total fruit weight	
Factor A	2	196.943**	1862.280**	60.083**	30.413**	22.803**	841.943**	482.129**	11.063**	10.163**	17657.433**	
Factor B	2	19.363**	176.830**	50.493**	30.583**	20.943**	145.023**	82.647 **	4.893*	10.943**	17726.953**	
Interaction(A×B)	4	1.888*	3.880*	0.993*	1.023*	1.003*	16.093*	9.029**	0.488*	0.598*	704.585**	
Error	18	4.000	6.250	1.210	1.000	0.810	2.063	1.180	0.090	0.490	737.573	

## Appendix V. Analysis of variances of the data on growth and yield related attributes of strawberry

\*: Significant at 0.05 level of probability

\*\*: Significant at 0.01 level of probabilit